MOORE STEPHENS



SOLOMON ISLANDS EXTRACTIVE INDUSTRIES TRANSPARENCY INITIATIVE (SIEITI)

RECONCILIATION REPORT FOR THE YEAR 2013

June 2014



This Report has been prepared at the request of the Solomon Islands Extractive Industries National Stakeholder Group (SIEINSG) charged with the implementation of the Extractive Industries Transparency Initiative in Solomon Islands. The views expressed in the report are those of the Independent Reconcilers and in no way reflect the official opinion of the SIEINSG. This report has been prepared exclusively for use by the SIEINSG members and must not be used by other parties, nor for any purposes other than those for which it is intended.

Table of Contents

1. II	NTRODUCTION	5
1.1.	Background	5
1.2.	Objective	5
1.3.	Nature and extent of our work	5
2. E	XECUTIVE SUMMARY	6
2.1.	Completeness and accuracy of data	6
2.2.	Payment Reconciliation	7
2.3.	Government revenues	9
3. A	PPROACH AND METHODOLOGY	12
3.1.	Preliminary analysis	12
3.2.	Reconciliation process	12
3.3.	Reliability and credibility of EITI data	13
3.4.	Basis of reporting	14
4. C	VERVIEW OF THE EXTRACTIVE SECTOR IN SOLOMON ISLANDS	15
4.1.	Background and profile of the mining sector in the Solomon Islands	15
4.2.	Legal context	17
4.3.	Licensing	18
4.4.	Environmental Framework	19
4.5.	Taxation	19
5. D	ETERMINATION OF THE RECONCILIATION SCOPE	21
5.1.	Payment flows	21
5.2.	Extractive companies	24
5.3.	Government Agencies	26
5.4.	Flow chart of payment flows	26
6. R	ECONCILIATION RESULTS	27
6.1.	Reporting by extractive companies and Government Agencies	27
6.2.	Reconciliation by revenue stream	28
6.3.	Reconciliation adjustments	30
6.4.	Unreconciled discrepancies	31
7. R	EPORTED DATA	32
7.1.	Analysis of Government revenues	32
7.2.	Social payments	35
7.3.	Production declared by CBSI	35
7.4.	Subnational transfers	35
8. R	EVIEW OF THE MINING LICENCES' ISSUANCE PROCESS	36

8.1.	Issuance process	36
8.2.	Review of the issuance process	38
9. I	RECOMMENDATIONS	40
ANNE	XES	43
Ann	ex 1 Reporting template and Supporting Schedule	44
Ann	ex 2 List of mining companies paying taxes below the materiality threshold	52
Ann	ex 3 Reconciliation sheet by company	53
Ann	ex 4 Persons contacted and involved in the assignment	59

LIST OF ABBREVIATIONS

CBSI	Central Bank of the Solomon Islands
CED	Customs & Excise Division
EITI	Extractive Industries Transparency Initiative
GRML	Gold Ridge Mining Limited
IMF	International Monetary Fund
IRD	Inland Revenue Division
MCIE	Ministry of Commerce, Industry and Employment
MMA	Mines and Minerals Act
MMERE	Ministry of Mines, Energy and Rural Electrification
MoFT	Ministry of Finance & Treasury
MSG	Multi-Stakeholder Group
NPF	National Provident Fund
NSG	National-Stakeholder Working Group
OPMC	Office of the Prime Minister and Cabinet
Oz	Once
SBD	Solomon Islands Dollar
SI	Solomon Islands
SIEINSG	Solomon Islands Extractive Industries National Stakeholder Group
SIEITI	Solomon Islands Extractive Industries Transparency Initiative
SIG	Solomon Islands Government
ToRs	Terms of Reference
US\$	United States Dollar

1. INTRODUCTION

1.1. Background

The Extractive Industries Transparency Initiative (EITI) is a global coalition of governments, companies and civil society working together to improve transparency and accountability in the management of revenues from natural resources.

The international EITI Board approved Solomon Islands' application for EITI Candidate status at its meeting in Lima 27 June 2012. Solomon Islands' next validation is due before 1st July 2015.

A National-Stakeholder Working Group (NSG) was established to lead the EITI implementation in the Solomon Islands in February 2012. NSG is composed of representatives from each of the following three groups: civil society organisations, extractive companies, and the Government. NSG is led by Mckinni Dentana the EITI National Coordinator and Under Secretary Economics (Ministry of Finance and Treasury). NSG is supported by a Secretariat to deal with its day-to-day operations.

This is the second Solomon Islands Extractive Industries Transparency Initiative (EITI) reconciliation report, which covers the period 1st January to 31st December 2013.

1.2. Objective

The purpose of the second Solomon Islands EITI Report is to reconcile data provided by companies in the extractive sector (hereafter referred to as "Companies") with data provided by the relevant Government Ministries and Agencies (hereafter referred to as "Agencies").

The overall objective of the reconciliation exercise is to help the Government of Solomon Islands to identify the positive contribution that mineral resources are making to economic and social development of the Country, and to realise their potential through improved resource governance that encompasses and fully implements the principles and criteria of the Extractive Industries Transparency Initiative.

1.3. Nature and extent of our work

The Reconciliation ('Engagement') was undertaken in accordance with the International Standard on Related Services applicable to agreed-upon procedures engagements. The procedures performed were those set out in the terms of reference as approved by the SIEINSG on 21 February 2014.

We set out our findings in this report including its appendices. Because the procedures carried out were not designed to constitute an audit or review made in accordance with International Standards on Auditing or International Standards on Review Engagements, we do not express any assurance on the transactions beyond the explicit statements set out in this report. Had we performed additional procedures, other matters might have come to our attention that would have been reported to you.

The report provides a brief background, scope and objectives, our methodology and approach to the reconciliation process. It then provides details of our findings, recommendations for improvement and the way forward for the reconciliation process.

Our report incorporates information received up to 23th June 2014. Any information received after this date is not therefore included in our report. The confirmations, which did not affect data or reconciliations, received subsequently to this date have been included.

2. EXECUTIVE SUMMARY

2.1. Completeness and accuracy of data

A schedule of payments made to Government Agencies, broken down by company, was used as the basis for our reconciliation. A total of 97.97% of payments have been selected and included in the reconciliation. This was achieved by including all companies making payments to the Government Agencies in excess of SBD 1 million. The revenues collected from the remaining companies have been included in this report through a unilateral disclosure by Government Agencies.

On 5 June 2014, the SIEINSG held a meeting and decided to exclude St Barbara Mining Ltd (GRML) and Pacific Porphyry (SI) Ltd from the reconciliation scope due to the following reasons:

- Due to the national disaster flooding events of 3 April 2014, St Barbara have indicated that they have not yet been able to access local records to complete the templates and are unable to participate to the EITI reporting process at this time. St Barbara returned to Solomon Islands during June 2014;
- Pacific Porphyry finalised its operations in 2013 and have no staff in Solomon Islands.

To address these exceptional circumstances, the EITI National Secretariat have consulted the EITI International Secretariat and EITI Reconciler to propose the following actions for the 2013 EITI Reports:

- the reconciliation report is submitted by 29 June 2014;
- the reconciliation report discloses payments received by SIG but does not reconcile payments made by St Barbara and Pacific Porphyry due to the exceptional circumstances outlined above;
- a supplementary report that reconciles payments made by St Barbara during 2012 and 2013 is prepared before the EITI validation date of 1 July 2015.

On 18 June 2014, St Barbara Mining Ltd sent a letter to confirm that the company is fully committed to meet its obligation under the SI EITI reporting requirements and that it will declare payments made to SIG during 2013 before the validation deadline.

- 16 Government Agencies were selected by SIEINSG for the 2013 reconciliation exercise. MoFT was removed from this list because it is only delegated to collect taxes on behalf of MMERE and MCIE. The latters will identify the type of tax and declare payments received from taxpayers.
- All companies (6) included in the reconciliation scope have submitted their reporting templates, except SMM Solomon Limited and Axiom Mining Ltd who failed to deliver despite the positive assurances made by company representatives.. The receipts reported by Government Agencies in respect of these companies were, respectively, SBD 6,901,067 (21.02% of the total extractive sector revenues) and SBD 2,265,530 (6.90% of the total extractive sector revenues).
- All Government Agencies included in the reconciliation scope have submitted their reporting templates, except the following Provincial Government:

Provincial Government		
Central	Choiseul	Isabel
Makira Ulawa	Malaita	Rennell and Bellona
Temotu	Western	

 Although companies were requested to obtain confirmation that accounts were audited to international standards, and that there were no issues that came to the auditor's attention which would lead the latter to believe that the information disclosed in the reporting template did not represent a true and fair summary of the payments made, we note that all companies did not comply with this requirement.

- All extractive companies have submitted reporting templates signed by a senior official, except Nautilus Minerals Solomon Islands and S.I Cement Products Limited. The SIEINSG decided to accept these declarations for the purpose of the preparation of this report.
- Although extractive companies were requested to submit a supporting schedule along with completed templates, we note that Solomon Sheet Steel Ltd did not comply with this requirement.
- With regard to Government Agencies, all reporting templates were not certified by the Auditor General. We were informed by the Auditor General's office that he will not be able to certify the reporting templates because of the lack of available human resources and the short deadline to meet do not allow him to provide the requested certification.
- Delays in the reconciliation exercise were caused by the time required for production of information by companies and Government Agencies. These delays complicated the collection of supporting documents to update the information provided in the original data collection templates.

2.2. Payment Reconciliation

 At the beginning of the reconciliation, the total amount reported by the Government of Solomon Islands from the extractive industry amounted to SBD 32,827,158 while the total net difference between the Companies' submissions and those of the Agencies amounted to SBD 9,557,790 (29.1%), as summarised in the table below:

	Companies (SBD)	Agencies (SBD)	Difference (SBD)	%
Total payments declared initially by reporting entities	23,269,368	32,827,158	(9,557,790)	(29.1%)

 At the end of the reconciliation, the remaining net differences amounted to SBD 9,607,736 or 29.2% of the total payments declared by the Government. 95% of this difference is relating to reporting templates not submitted by extractive companies:

	Companies (SBD)	Agencies (SBD)	Difference (SBD)	%
Total payments declared after adjustment	23,269,368	32,877,104	(9,607,736)	(29.2%)

Detail of adjustments made to the reporting entities' initial amounts are presented in Section 6.3 of this report.

- The final difference of SBD (9,607,736) relating to the 2013 reconciliation exercise is summarised in the tables below:
 - Unreconciled differences by origin

Origin	Total payments declared (SBD)	%
Reporting Templates not submitted by extractive companies	(9,166,597)	95%
Discrepancies in Templates submitted	(441,139)	5%
Total differences	(9,607,736)	100%

Unreconciled differences by Company

N °	Entities	Extractive companies declared payments (SBD)	Government declared receipts (SBD)	Unreconcil ed Difference (SBD)	Positive Difference (SBD)	Negative Difference (SBD)
1	SMM Solomon Limited	-	6,901,067	(6,901,067)	-	(6,901,067)
2	Nautilus Minerals Solomon Islands	2,747,220	2,897,720	(150,500)	-	(150,500)
3	Bluewater Metals (SI) Ltd	75,000	150,000	(75,000)	-	(75,000)
4	Axiom Mining Ltd	-	2,265,530	(2,265,530)	-	(2,265,530)
5	Solomon Sheet Steel Ltd	17,633,878	17,811,283	(177,405)	8,512,166	(8,689,571)
6	S.I Cement Products Limited	2,813,270	2,851,504	(38,234)	111,167	(149,401)
	Total	23,269,368	32,877,104	(9,607,736)	8,623,333	(18,231,069)

Unreconciled differences by Agency/Tax

N°	Тах	Extractive company (SBD)	Govt (SBD)	Unreconciled Difference (SBD)
	MMERE - MoFT- CBSI	2,749,720	2,812,777	(63,057)
1	Royalties	-	-	-
2	Mining License Fees	-	-	-
3	Prospecting Licence Fees	2,747,220	2,810,277	(63,057)
4	Gold Dealers License Fees	-	-	-
5	Reconnaissance License Fees	-	-	-
6	Alluvial License Fees	-	-	-
7	Special Site License Fees	-	-	-
8	Road Access License Fees	-	-	-
9	Building Material License Fees	2,500	2,500	-
	MCIE - MoFT	23,463	36,605	(13,142)
10	Registration Fees	2,903	-	2,903
11	Residence permits Fees	20,560	15,170	5,390
12	Work permits Fees	-	21,435	(21,435)
	IRD - MoFT	8,654,561	22,583,248	(13,928,687)
13	Tax on Profit/Turnover Tax	17,666	17,666	-
14	Provisional Tax	4,188,702	4,188,702	-
15	Additional Profit Tax	-	-	-
16	Property Taxes	-	-	-
17	Pay-As-You-Earn (PAYE)	1,714,255	5,511,676	(3,797,421)
18	Withholding Tax	-	2,745,754	(2,745,754)
19	Sales Tax	391,105	391,105	-
20	Goods Tax	2,342,833	9,728,345	(7,385,512)
21	Stamp Duties	-	-	-
	CED - MoFT	10,705,890	4,197,528	6,508,362
22	Export Duties	-	-	-
23	Import Duties	10,705,890	3,052,679	7,653,211
24	Goods Tax (CED)	-	1,144,849	(1,144,849)
	National Provident Fund	1,057,400	2,346,946	(1,289,546)
25	NPF	1,057,400	2,346,946	(1,289,546)
	Provincial Government	78,333	900,000	(821,667)
26	Taxes, Fees and other payments made to Provincial Government	78,333	900,000	(821,667)
	Government Agencies	-	-	-
27	Other Taxes, Fees and others payments made to Government		-	
	Total payments	23,269,367	32,877,104	(9,607,736)
Mag	es Otemberg I I D			

After adjustments, the net difference of SBD (9,607,736) represents the aggregate of the positive differences amounting to SBD 8,623,333 and the negative differences of SBD (18,231,069) which are detailed in Section 6.4.

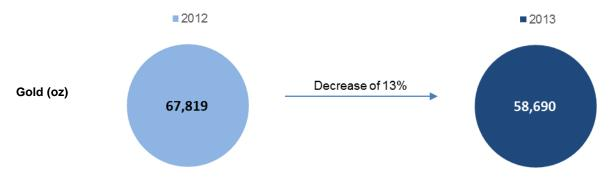
2.3. Government revenues

Overall receipts reported by government, after reconciliation, may be expressed as follow:

i. Key Macro-economic data

Macro-economic data	20	12	20	13	Var /	Value	Variance
	million SBD	million USD	million SBD	million USD	million SBD	million USD	%
Total Govt revenues ¹	2,535	344	2,636	361	101	17	4.0%
Total fiscal revenues ¹	2,254	306	2,410	330	156	24	6.9%
GDP ¹	7,355	999	8,006	1,097	651	97	8.9%
Exports ²	3,628		3,211		-417	0	-11.5%

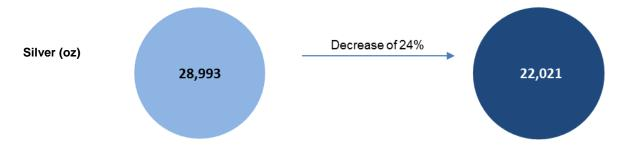
ii. Gold and Silver Production Data²



Total Gold production ²	2012	2013	Var / Value	Var / %
St Barbara Mining Ltd (GRML)	67,819	58,690	-9,129	-13%
Total	67,819	58,690	-9,129	-13%

2012

2013



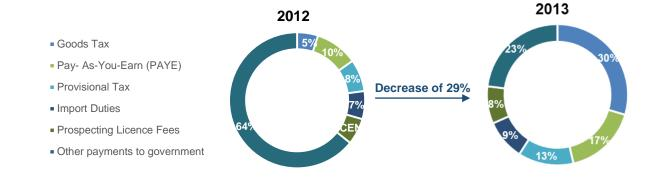
Total Silver production ²	2012	2013	Var / Value	Var / %
St Barbara Mining Ltd (GRML)	28,993	22,021	-6,972	-24%
Total	28,993	22,021	-6,972	-24%

¹ IMF Country Report No. 14/12 Solomon Islands

² CBSI Quarterly Review December 2013 and December 2012

iii. Government receipts from extractive sector

EITI Data Scope	2012		2013	
Sector covered	Minin	g	Minin	g
Number of companies reporting	6		6	
Materiality threshold (SBD million)	1		1	
	SBD	USD	SBD	USD
Government receipts from extractive sector	150,640,184	20,467,416	130,143,344	17,827,855
Government receipts from reconciled companies	46,607,776	6,332,578	32,877,104	4,503,713
Government receipts from non- reconciled companies (SBD)	104,032,408	14,134,838	97,266,240	13,215,522



EITI Data	2012		2013	
EIII Data	SBD	USD	SBD	USD
Government receipts from reconciled companies	46,607,776	6,332,578	32,877,104	4,503,713
Goods Tax	2,329,944	316,568	9,728,345	1,332,650
Pay- As-You-Earn (PAYE)	4,733,876	643,190	5,511,676	755,024
Provisional Tax	3,572,822	485,438	4,188,702	573,795
Import Duties	3,109,656	422,508	3,052,679	418,175
Prospecting License Fees	2,928,517	397,896	2,810,277	384,969
Other payments to government	29,932,961	4,066,978	7,585,425	1,039,099
Government receipts from non- reconciled companies	104,032,408	14,134,838	97,266,240	13,215,522

The Government Revenues from the extractive sector decreased from SBD 150,640,183 in 2012 to 130,143,344 in 2013. This significant decrease amounting to SBD 20,496,840 is explained mainly by the decrease of 13% of gold production and the decrease of 24% of Silver production. We also note a decrease in the average international price of gold from USD 1,669/oz in 2012 to USD 1,412/oz in 2013.

iv. Social expenditures

Social payment	20	12	20	13
	SBD	USD	SBD	USD
Cash contribution	9,000	1,223	60,000	8,219
Total	9,000	1,852	60,000	12,346

Tand

Tim Woodward Partner Moore Stephens LLP

150 Aldersgate Street London EC1A 4AB

27 June 2014

3. APPROACH AND METHODOLOGY

Prior to collecting data for the 2013 reconciliation process, we carried out preliminary analysis for the purpose of ensuring that the scope of the EITI reporting process has been clearly defined, including the reporting templates, data collection procedures and the schedule for publishing the EITI Report. We also prepared written instructions explaining how to complete and submit these reporting templates.

3.1. Preliminary analysis

In accordance with our terms of reference, we carried out a preliminary analysis and reported to SIEINSG on matters which should be considered in determining the coverage of the 2013 reconciliation, including:

- materiality threshold for receipts and payments;
- taxes and revenues to be covered;
- companies and Government Agencies required to report; and
- assurances to be provided by reporting entities to ensure credibility of the data made available to us.

A fact-finding visit at the SIEITI Secretariat in Honiara was carried out between 12 and 16 May 2014 during which we:

- examined the structure of the extractive sector in Solomon Islands and sought to the number of taxpayers and the relevant Government Agencies involved;
- conducted a mapping exercise of the flow of revenue from the Extractive Industries/Companies to Government Agencies;
- designed a revenue tracking template for line Agencies at different stages of the value chain – flow of funds; and
- identified areas in which reconciliation is feasible, i.e. where there is perfect symmetry between the paying and receiving entities, and areas in which only a unilateral disclosure by the receiving or disbursing entity is necessary.

The results of the preliminary analysis submitted to SIEINSG for approval as described in Section 5 of this report.

3.2. Reconciliation process

3.2.1. Data Gathering

SIEINSG developed instructions, including reporting templates and reporting guidelines, requesting mining companies and Government Agencies to report all required data in accordance with SIEITI regulations. These reporting templates were sent electronically to the stakeholders. The companies and Government Agencies were required to report directly to the reconciler, to whom they were also requested to direct any questions on the reporting templates.

SIEINSG agreed that the deadline for submitting hard and soft copies of the reporting templates and supporting schedules would be 23 May 2014.

By 23 May 2014, we received only one template from Bluewater Metals Ltd and one template from NPF. The remaining templates were received after the deadline. We contacted the entities which failed to submit their templates and reminded them of the reporting requirements. We visited some of the Governments Agencies and extractive companies in order to provide further explanation of the reporting instructions and to assist them filling in the reporting templates.

We obtained supporting payment schedules for various payments made by the Companies, which included details such as date of payment, type of tax, and flag receipt numbers. The Government Agencies made a database of all amounts they received from extractive Companies for the 2013 financial year available to us.

3.2.2. Data compilation and resolution of discrepancies

The process of compiling the data and resolving or justifying discrepancies was carried out during May and June 2014. In carrying out the reconciliation, we performed the following procedures:

- figures reported by extractive companies were compared item-by-item to figures reported by the Government Agencies. As a result, all differences identified have been listed itemby-item in relation to each Government Agency and mining company;
- where data reported by mining companies agreed with the data reported by the agencies, the government figures were considered to be confirmed and no further action was undertaken; and
- the Government Agencies and the companies were asked to provide supporting documents and/or confirmation for any adjustment to the information provided on the original data collection templates.

In cases where we were unable to resolve discrepancies, we contacted the reporting entities and reviewed additional supporting documentation evidencing the payments declared. In certain cases, these differences remained unresolved, which we have summarised in Section 6.4 of this report.

3.3. Reliability and credibility of EITI data

In order to comply with point 5.2 of EITI standards and to ensure the credibility of data submitted, we proposed the following approach in the preparation of the 2013 EITI report:

- All companies and Government templates must be signed by a Senior Official;
- All figures reported in the template declaration should be detailed payment by payment and date by date in the supporting schedules;
- Private companies are required to appoint an auditor to audit their financial statements if requested by the companies' rules. In addition, during our working meetings held with the different companies, we were informed that their previous financial statements have been audited by an external auditor.

Accordingly, Mining companies: will be required to obtain confirmation from an external auditor that their 2013 financial statements have been audited under International Auditing Standards and that the transactions reported in the template are in accordance with instructions issued by SIEITI, are complete and are in agreement with the accounts for the year 2013

The Public Finance and Audit Act requires the preparation of the SIG financial statements on a cash basis. Section 38 of this Act stipulates that within a period of six months after the end of each financial year, the Permanent Secretary shall prepare the financial statements and transmit them to the Auditor General. The existing legislation provides limited detail in terms of the adoption of an appropriate financial reporting framework. However, the Chapter 2 of the Interim Financial Instructions 2014 requires that the preparation and presentation of the annual accounts must be in accordance with the IPSAS accounting standards. The MoFT has started developing the framework and supporting arrangements to allow for moving towards the IPSAS Cash Standard, and being able to meet other international reporting obligations in the future.

The SIG annual accounts should be audited by the Auditor General who is mandated by the Solomon Islands Constitution and the Public Finance and Audit Act 1978. The Section 39 stipulates that the Auditor-General shall cause the annual accounts to be examined and audited and shall, within a period of twelve months after the end of the financial year to which the accounts relate, certify in respect of each account the result of the examination and audit.

Accordingly, <u>Government Agencies</u>: will be required to obtain confirmation from the Auditor General that the transactions reported in the template are in accordance with instructions issued by SIEITI, are complete and are in agreement with the accounts of government for the year 2013. The Auditor General will be required also to provide a letter confirming that the accounts of the Government Agencies were audited in accordance with international standards.

However, we were informed by the Auditor General that he will not be able to certify the reporting templates and to issue a letter to confirm that the Government Entities reporting were audited under International Standards. The Auditor General stated during our meeting that the lack of available human resources and the short deadline to meet do not allow him to provide the requested certification.

 For any change made to the original information reported, the companies and agencies were asked to provide supporting documents and/or confirmation before any adjustment were accepted.

3.4. Basis of reporting

The reconciliation has been carried out on a cash accounting basis. Accordingly, any payment made prior to 1 January 2013 was excluded. The same applies to any payments made after 31 December 2013.

For the payments made in foreign currency, the reporting entities were required to report in the currency of payment. The payments made in US Dollars have been converted to SBD at the rate of USD 1: SBD 7.30^{1}

¹ CBSI Quarterly Review December 2013

4. OVERVIEW OF THE EXTRACTIVE SECTOR IN SOLOMON ISLANDS

4.1. Background and profile of the mining sector in the Solomon Islands

4.1.1. Background

The mining industry of the Solomon Islands is currently at an early stage of development but has the potential to become the single largest component of GDP in the future, contributing to government finances and foreign exchange earnings. The sector has experienced a turbulent history in recent years, as all production ceased in 2000 due to civil unrest. Gold, produced by the Gold Ridge mine in Guadalcanal, has been an important source of GDP for the country and production peaked at 110,000¹ ounces of gold and 66,900¹ ounces of silver in 1999.

Following the return of social and economic stability to the islands from 2003 and due to the decline of harvestable logs, mining is seen as the mainstay and one of the major sources of revenue for the country.

Gold Ridge mine resumed production in 2011 and is now the only operating mine in the Solomon Islands. Gold Ridge expected production is 135,000 ounces a year during the first five years and 120,000 ounces annually during the subsequent two years. Production so far has been disappointing as a result of ongoing disputes between St. Barbara Limited and landowners disrupting production, the quick depletion of the mine's most productive pits, and illegal mining. In 2013, 000 ounces, significantly short of the amount envisaged when the mine started operating. This and the impact of the near-30 percent fall in international gold prices from their 2012 peak throws into doubt the mine's profitability. Proved and probable reserves of the Gold Ridge mine are estimated to 905 koz².

In April 2014, Gold miner St Barbara evacuated some 200 personnel at its Gold Ridge operation, in the Solomon Islands, following torrential rains. The extreme rainfall, which had subsequently developed into Tropical Cyclone Ita, had forced the company to cease openpit operations and to stop processing at the Gold Ridge operations. The company has issued a second media release on 25th May 2014 assuring the Solomon Islands Government and stakeholders that it has not abandoned Gold Ridge and that it is planning for its personnel to return to site as soon as possible, to undertake site stabilisation works and an evaluation of what is required to resume mining operations

Other minerals prospected in the Solomon Islands include: bauxite, silver, lead, zinc, nickel and phosphate. The Mining Board oversees this industry and distributes mining leases to prospectors. The other potential mineral deposit sites have been identified in Guadalcanal, Isabel, Choiseul, and Western Province. To date three companies have been granted mining licenses and there are 16 companies prospecting in the country – two off shore and 14 on shore. These include Sumitomo Metals Mining, Newmont, Nautilus, and Allied Gold.

The Solomon Islands' most significant mining potential remains untapped pending the resolution of a license dispute between two foreign firms and clarification on land access regimes. If it were to go ahead, the Sumitomo nickel project, with a projected 30 year life, would be easily the country's largest mining project. Initial production would be by direct shipping of unprocessed ore worth USD 150-200 million (depending on prices) but development of a nickel refinery facility, involving \$1.25 billion of investment and exporting approximately 30,000 tons of nickel per year, could follow within a 10 year period after the start of mining. Exports could be worth US\$460 million per year and more than 1,000 jobs could be created. There are many factors that could forestall such investment, perhaps indefinitely. These include perennial contestation over land rights, ongoing absence of regulatory and policy certainty required for large investments, and price fluctuations in global

¹ CBSI 1999 Annual Report

² St Barbara 2013 Annual Report

commodity markets. But even if potential mining investment was to be fully realised, favourable economic outcomes for Solomon Islands are far from assured.

Mining could contribute significantly to the Solomon Islands' economic development if plans are put in place for investing the proceeds in basic services and community development. Even if the benefits of new mining projects are shared equitably with foreign investors, the direct benefits to the local economy would be spread unevenly, with some parts of the country benefitting greatly and others remaining untouched. However, even if mining revenue should increase substantially, it will still be important to broaden exports and production in order to create employment and income for a large number of Solomon Islanders.

4.1.2. Profile

a. Production

The Quarterly Reviews published by CBSI show the following production and average international minerals prices:

Minerals Production ¹	2011	2012	2013	Var % (2013- 2012)
Gold (oz)	51,054	67,819	58,690	-13%
Average international price of gold (USD)	1,568	1,669	1,412	-15%
Silver production (oz)	19,043	28,993	22,021	-24%
Average international price of silver (USD)	35	31	24	-23%

Gold and silver are produced by Gold Ridge mine. As the Quarterly Review of December 2013, the fall in production noted between 2012 and 2013 is due to bad weather conditions coupled with refurbishment works.

b. Contribution of the mining sector

(i) To the Solomon Islands Economy

The contribution of the mining industry, in percentage terms, to the Real Gross Domestic Product of Solomon Islands is shown in the table below:

				In million SBD
Industry ²	2010	2011	2012	Period Average
GDP Mining & Exploration	37.3	268.0	175.8	160.4
Gross Domestic Product	5,803.4	6,649.8	7,177.8	6,543.7
%	0.6%	4.0%	2.4%	2.4%

(ii) To the Government revenues

The Annual Financial Report published by CBSI does not include information on the contribution of the extractive sector to overall government revenue. Nevertheless, the Country Report No. 14/12 published by the International Monetary Fund includes some information highlighted in respect of the taxes contribution to the country revenues as detailed below:

In millions of SBD	2011	2012	2013
Total revenues	2,199	2,535	2,636
Tax revenues	1,989	2,254	2,410
Percentage	90%	89%	91%
In percent of GDP			
Total revenues	60.3	53.7	53.5
Tax revenues	30.0	30.6	30.1

¹ CBSI Quarterly Reviews December 2011, 2012 and 2013

² SIG Statistical Bulletin : 13/2013

4.2. Legal context

The mining industry in Solomon Islands is governed by the Mines and Minerals Act 1996 and the Mines and Minerals (Amendment) Regulation of 1999. The have been formulated with the aims of strengthening integration of the mineral sector with other sectors of the economy; improving economic environment for investment; maximising benefits from mining; improving the legal environment; strengthening capacity for administration of the mineral sector; developing small scale miners; promoting and facilitating value addition to minerals; and strengthening environmental management.

The Mines and Minerals Act creates a centralised regulatory framework for mining in the Solomon Islands, primarily consisting of three main stages: reconnaissance, prospecting and mining. The Act covers areas such as:

- administration;
- reconnaissance permits;
- prospecting licences;
- mining leases;
- alluvial mining;
- gold dealing;
- building materials; and
- miscellaneous.

The branch of government with primary responsibility for administration and regulation of the mineral sector is the Department of Mines and Energy, within the Ministry of Mines, Energy and Rural Electrification. Its fundamental role is the development of mining in Solomon Islands by prescribing appropriate procedures and granting tenements – primarily in the form of permits, licences, and leases. Statutorily, its basis is found in the MMA and the Mines and Minerals Regulations 1996 ('the Regulations'), as well as the Petroleum (Exploration) Act 1987.

The Ministry of Environment, Climate Change, Disaster Management and Meteorology also plays an important role in the mineral sector because of its role in overseeing mineral sector developers' compliance with the environmental components of the regulatory framework.

Although Solomon Islands has a regulatory system comprising of the Mines and Minerals Act and its various regulations, and environmental and other legislation, there is no policy to provide an overarching guide. In 2000, the South Pacific Geoscience Commission, SOPAC, assisted the government and drafted the 2000 Draft National Minerals Policy, but this has not been formally adopted by the Government. In 2013, with the assistance of the World Bank, and taking into account the provisions in the 2000 Draft, a new National Minerals Policy has been drafted. This also has not been adopted. Whilst formal mining policy alone is not determinative of a successful mining industry, it is a necessary administrative tool as it points the industry to the direction the country wants to proceed in terms of developing its mineral resources.

The MMERE issued on 16th July 2013 the Final Draft of the National Mineral Policy. This Draft introduced the following reforms projects that shall be considered:

- new Mines and Minerals Act;
- new Mines and Minerals (Mineral Title) Regulations;
- new Mines and Minerals (Community Development Agreement) Regulations;
- schedule of damage compensation, access fees and rental;
- guidelines for landowner identification and negotiating access agreements;
- model Prospecting Licence Land Access Agreement;
- model Mining Lease Access Agreement;

- Land and Titles Act amendment (on landowner identification);
- Environment Act regulations or guidelines for environmental impact assessment of mining projects;
- Environment Act regulations or guidelines for mining social impact assessment.

The Final Draft of the National Mineral Policy stated also that the mining tax policy is currently being reviewed and that the National Government has commissioned mineral sector fiscal studies with the assistance of the International Monetary Fund (IMF) and the World Bank to support its tax reform initiative. It is in the intent of the National Government to adopt new mining tax legislation that clearly identifies the government's position on key tax matters.

The Public Finance and Audit Act requires the preparation of the SIG financial statements on a cash basis. Section 38 of this Act stipulates that within a period of six months after the end of each financial year, the Permanent Secretary shall prepare the financial statements and transmit them to the Auditor General. The existing legislation provides limited detail in terms of the adoption of an appropriate financial reporting framework. However, the Chapter 2 of the Interim Financial Instructions 2014 requires that the preparation and presentation of the annual accounts must be in accordance with the IPSAS accounting standards. The MoFT has started developing the framework and supporting arrangements to allow for moving towards the IPSAS Cash Standard, and being able to meet other international reporting obligations in the future.

The SIG annual accounts should be audited by the Auditor General who is mandated by the Solomon Islands Constitution and the Public Finance and Audit Act 1978. The Section 39 stipulates that the Auditor-General shall cause the annual accounts to be examined and audited and shall, within a period of twelve months after the end of the financial year to which the accounts relate, certify in respect of each account the result of the examination and audit.

4.3. Licensing

Three types of licence are available to the large-scale operators:

- Reconnaissance Permits: Reconnaissance is the first stage in the mining process, for which a company must obtain a Reconnaissance Permit from the government. Reconnaissance is more straightforward than prospecting and mining. A company with a Reconnaissance Permit is only allowed to take photos and small samples from rocks on the surface of the ground. A Reconnaissance Permit does not allow the use of machinery to drill holes or dig trenches in the ground. Reconnaissance Permits can cover very large areas of land. If a company has a Reconnaissance Permit, this does not mean that it will definitely go ahead to the mining stage it just means the company wants to look around and see if it can find any minerals worth examining further. A Reconnaissance Permit lasts for one year and can be renewed for one additional year.
- Prospecting Licence: Prospection is the second stage in the mining process. If a company wants to prospect it must first get a Prospecting Licence from the government. Prospecting can be more intensive than reconnaissance. A company with a Prospecting Licence is allowed to use machinery to drill holes and dig trenches. Prospecting may involve clearing large areas of vegetation to allow vehicles and drilling rigs onto the land. A Prospecting Licence can cover an area of up to 600 square kilometres, and is valid for three years. It can be renewed for two further two year periods. Companies do prospecting to learn about the amount and type of minerals in the area. If they find what they are looking for, they will not do any further work.
- Mining Lease: Mining is the third and most important stage. A company will want to go ahead with mining if there are enough minerals in the ground to make mining worthwhile (the process used to decide this is known as a 'feasibility study'). If a company wants to carry out mining it must get a Mining Lease from the government. Mining Leases cover a smaller area of land than Reconnaissance Permits and Prospecting Licences, but a company with a Mining Lease is likely to do much more extensive work than during the other phases. This work includes constructing roads and site clearing, extracting ore from the ground, disposing of unwanted waste rock and soil ('overburden'), processing the ore

and disposing of the processing waste ('tailings'). A Mining Lease lasts for 25 years, with unlimited additional renewals for 10 years at a time.

Small scale mining in the Solomon Islands is centrally regulated through the MMA. Part VI of the MMA sets out a separate process for small-scale miners to obtain permits, referred to as 'alluvial miner's permits'. 'Alluvial mining' in this context refers specifically to small scale mining carried out by individuals or groups.

4.4. Environmental Framework

The Mines and Minerals Act does not contain extensive environmental protections. It empowers the Minister for Mines to make regulations for the disposal of waste and the protection of the environment. These regulations primarily require a mineral sector developer to 'carry out operations with due diligence, efficiency and economy and in accordance with good technical engineering practices generally used in the mining industry.

The Environment Act imposes two contingencies on mineral sector developments. First, the Environment Act requires a mineral sector developer to obtain a Development Consent from the Director of the Environment and Conservation Division before it is allowed to carry out a 'prescribed development'. The Environment Act sets up a second contingency for mineral sector developments which requires a mine to be licensed.

4.5. Taxation

The current mining tax regime comprises of a number of pieces of generic legislation. There is currently no sector-specific tax policy. The primary legislative instruments having a bearing on the sector: Income Tax Act, Sales Tax Act, Goods Tax Act, Customs and Excise Act and Stamp Duties Act.

Income Tax: Income tax is charged by assessment on the total income (excluding exempt income) derived by any person (individuals, corporations or body of persons excluding partnership). In ascertaining the total income chargeable with tax, certain specific and general categories of expenditure are allowed as deductions.

Goods Tax: Goods tax is charged on the sale value of goods manufactured in the Solomon Islands and goods imported into the Solomon Islands for home consumption. The sale value of goods manufactured in the Solomon Islands is generally the wholesale price of the goods. The sale value of goods imported for home consumption in the Solomon Islands is 130% of the sum of the cost, insurance and freight (CIF value) plus customs duty payable.

Sales Tax: Sales tax is a tax on the supply of certain prescribed goods and services. Tax is charged on the goods and services by the vendor at the time of supply/sale and is subsequently remitted to the Commissioner.

Royalties: MMA requires mining lease holders to pay royalties, but does not prescribe specific royalty rates. Instead, MMA and the Customs and Excise Act provide that the Minister for Mines may set the royalty rate on a case-by-case basis, in consultation with the Minister for Finance. According to the Agreement signed with the Solomon Islands sole operational mine, Gold Ridge, the royalty rate was set at 1.5% of gross revenue from the sale of gold and silver. The MMA permits the Minister for Mines, on application from a mining lease holder, to defer or wholly or partly remit royalty payments.

Import duties: The Customs and Excise Act provides for the levy of import duties. Some imports capable of being classified as input to manufacturing are granted a generic partial exemption, while some specified imports receive a full exemption. The relevant Minister has discretion to grant ad hoc exemptions.

Export duties: Export duties are levied by virtue of the Customs and Excise Act, and apply to the export of natural resources. This can be contrasted with the export of manufactured goods, which instead are covered by the goods tax provisions set out in the Goods Tax Act. The Customs and Excise Act applies a 15% duty to the export of minerals. The MMA mandates that mining lease holders are liable to pay export duties. MMA states that the Comptroller of Customs and Excise

must take into consideration the royalties paid in respect of the minerals being exported in determining the applicable export duty in a given case.

5. DETERMINATION OF THE RECONCILIATION SCOPE

Our work included a general understanding of the extractive sector in the Solomon Islands. We visited Government Agencies and companies in order to collect relevant information on the size of the extractive sector in the Solomon Islands and its contribution to government revenues.

According to information made available by MMERE, there were no operational activities carried out by extractive companies during the reconciliation period in the oil and gas sector. The Solomon Islands has no indigenous sources of natural gas or oil and lacks oil refining facilities. Therefore only the mining sector is covered by this report.

We have taken into account all the available information presented to us during our fieldwork.

5.1. Payment flows

For the determination of significant payment streams, we consulted Government Agencies which received flows from the extractive sector. We present below details of these flows based on disclosures made by Government Agencies.

5.1.1. Specific payments related to the extractive sector

All specific payments related to the mining sector identified in the Mines and Minerals Act have been included in the scope of reconciliation irrespective of the materiality threshold.

The specific flows retained in the reconciliation scope are listed below:

Type of Tax	Legal reference	Description
Royalties	GRML Agreement	The mining company shall pay to the Government a royalty equal to one and half percent (1.5%) of the Gross Value of all Gold and Silver produced from the Mining Area under the Mining Lease.
Mining License Fees		
Prospecting Licence Fees		
Gold Dealers License Fees		
Reconnaissance License Fees	Mines and Minerals Act	Various fees paid by mining companies for application or
Alluvial License Fees		renewal of licences.
Special Site License Fees		
Road Access License Fees		
Building Material License Fees		

The Mines and Minerals Act does not foresee any payments relating to production entitlement and signature, discovery or production bonuses.

5.1.2. Common law taxes

All payments identified in the primary legislative instruments which have a bearing on the mining sector have been included in the scope of reconciliation irrespective of the materiality threshold:

Inland Revenue Division/Ministry of Finance and Treasury

Type of Tax	Legal reference	Description
Tax on Profit/Turnover Tax	Income Tax Act	This tax is charged each year by assessment of the total income for that tax year (excluding exempt income).

Type of Tax	Legal reference	Description
Provisional Tax	Income Tax Act	Every taxpayer in business is liable to pre-pay quarterly instalments of tax for the current tax year under the provisional tax system. The tax is assessed on the profits of the business for the previous year and is due on the 20 th of March, June, September and December of the current year.
Additional Profit Tax	GRML Agreement	An additional Profit Tax shall be assessed and levied on the mining company.
Property Taxes	GRML Agreement	Mining Companies shall be subject to such taxes on real property as are generally in effect on a non-discriminatory basis. Real property shall be valued without taking into account minerals or improvements on or under land.
Pay-As-You-Earn (PAYE)	Income Tax Act	Every employer is required to deduct tax from payments made to employees under the PAYE system. The tax deducted is due for payment by the 15 th day of the month following the month of deduction.
Withholdings Tax	Income Tax Act	Withholding tax is deducted from a range of specified payments to residents and non-residents at varying rates. The payments subject to withholding tax and the rates of deduction include inter alia: - Contracting/Sub Contracting - Royalties - Interest - Professional Services - Management services - Rent/Lease
Sales Tax	Sales Tax Act	Sales tax is a tax on the supply of certain goods and services. It is charged on the goods and services by the vendor at the time of supply/sale.
Goods Tax	Goods Tax Act	Goods tax is charged on the sale value of goods manufactured in the Solomon Islands and goods imported into the Solomon Islands for home consumption. The sale value of goods manufactured in the Solomon Islands is generally the wholesale price of the goods.
Stamp Duties	Stamp Duty Act	Stamp duty is a tax levied on documents. Major forms of stamp duty include the duty on the sale or transfer of properties, businesses, shares and other forms of property mortgages; lease agreements, etc.

Ministry of Commerce, Industry and Employment

Type of Tax	Legal reference	Description
Registration Fees	Companies Act	Fees paid by mining companies for registration
Residence Permit Fees	Immigration Act	Fees paid by mining companies for application for entry and residence permits
Work Permit Fees	Labour Act	Fees paid by mining companies for application for work permits

Customs and Excise Division/Ministry of Finance and Treasury

Type of Tax	Legal reference	Description
Export Duties	Customs Act	Export duty is levied on specified goods exported from the Solomon Islands.
Import Duties	Customs Act	Import duty is levied on specified goods imported into the Solomon Islands.
Goods Tax	Goods Tax Act	Goods tax is charged on the sale value of goods manufactured in the Solomon Islands and goods imported into the Solomon Islands for home consumption. The sale value of goods imported for home consumption in the Solomon Islands is 130% of the sum of the cost, insurance and freight (CIF value) plus customs duty payable

National Provident Fund

	Type of Tax	Legal reference	Description
NPF		National Provident Fund Act	All employees or workers through their employers are obliged to pay contributions to the Fund.

Provincial Governments

Type of Tax	Legal reference	Description
Taxes, Fees and other payments made to Provincial Government	Provincial Government Act	Business Fees and other paid to Provincial Government

5.1.3. Other payment flows and information

Were included in the reporting templates through a unilateral declaration of extractive companies the following categories of payments and other information:

- others taxes and fees; and
- social payments.

During our analysis of the extractive sector in the Solomon Islands we did not come across any other type of revenue streams collected by government entities such as the sale of the state's share of production, in-kind payments, Infrastructure provisions and barter arrangements.

a. Others taxes and fees

This category includes all other taxes and fees not listed elsewhere on the SIEITI reporting template. This category has been included in order to avoid any misunderstandings from the reporting entities and to facilitate the reconciliation work.

b. Social payments

These payments consist of all discretionary social contributions as well as those mandated by law or the contract with the government, made by mining companies to promote local development and to finance social projects in accordance with point 4.1 of EITI Standard. It encourages MSGs to apply a high standard of transparency to social payments and transfers, the parties involved in the transactions and the materiality of these payments and transfers to other benefit streams, including the recognition that these payments may be reported even though it is not possible to reconcile them.

Type of Tax Legal reference		Description				
Social Payments						
Corporate Social Responsibility cash payments	-	These are monetary payments relating to contributions made by extractive companies to promote local development and to finance social projects. They include, inter alia, health infrastructure, school infrastructure, road infrastructure and other projects and donations for local communities.				
Corporate Social Responsibility in-kind payments	-	These are non-monetary payments relating to contributions made by extractive companies to promote local development and to finance social projects. They include, inter alia, health infrastructure, school infrastructure, road infrastructure and other projects and donations for local communities.				

These contributions can be made in cash or in-kind:

We recommend including the social payments in the EITI scope through a unilateral disclosure of mining companies.

5.1.4. Volumes and value of produced and exported mining products

In order to comply with the new EITI Rules (May 2013), the volume and value of exports were disclosed by the extractive companies and Government Agencies for the current reconciliation exercise. As a result a separate section in the reporting template was purposed to be filled in by the reporting entities.

5.1.5. Sub-national transfers

According to the Agreement signed between the Government and the Solomon Islands' sole operational mine (Gold Ridge), the Government shall establish funds to receive payments of royalties for the benefit of the Gold Ridge landowners (80%) and the Provincial Government (20%).

As a result the reporting template included a separate section to be filled in by CBSI for the transfers made to the landowners and the Provincial Government.

Type of Tax Legal reference		Description				
Sub-national Transfer						
Transfers to Landowners	GRML Agreement	The Government shall establish funds to receive payments of royalties for the benefit of the Gold Ridge landowners (80% of royalties collected)				
Transfers to Provincial Government	GRML Agreement	The Government shall establish funds to receive payments of royalties for the benefit of the Gold Ridge Provincial Government (20% of royalties collected)				

5.2. Extractive companies

5.2.1. Materiality threshold

The information provided to us during the inception phase was limited to the payments received by MoFT, MMERE, IRD and CED. We set out in the table below the tax collection per Government Agency from each company:

		2012			2013			
Company	IRD (MoFT)	MoFT	CED (MoFT)	IRD (MoFT)	MoFT	CED (MoFT)	Total	%
Gold Ridge Mining Limited	42,137,501	-	20,650,610	39,882,980	4,500	22,901,199	125,576,791	72.73%
Pacific Porphyry (SI) Ltd	7,946,756	114,830	-	6,073,885	114,006	-	14,249,477	8.25%
Solomon Sheet Steel Ltd	4,290,007	5,000	-	5,484,632	-	-	9,779,639	5.66%
Smm Solomon Limited	4,577,282	68,121	-	3,889,921	14,547	-	8,549,871	4.95%
Nautilus	-	2,877,256	-	-	2,747,720	-	5,624,976	3.26%
S.I Cement Products Limited	2,653,530			2,551,083			5,204,613	3.01%
Axiom	-	73,470	-	44,472	-	-	117,942	0.07%
Bluewater Metals (SI) Ltd	8,187	48,250	-	8,187	-	-	64,625	0.04%
Other companies	689,524	66,344	675,885	521,200	128,578	1,421,346	3,502,877	2.03%
Total	62,302,788	3,253,271	21,326,495	58,456,360	3,009,351	24,322,545	172,670,810	100%

According to the above table, the companies paying taxes of more than SBD one (1) million represent 97.87% of the total revenue collected by IRD, CED, and MoFT.

The materiality threshold of SBD 1 million mentioned above means that extractive companies making 97.87% of reported payments will be included in the reconciliation (6 companies).

However, according to MMERE, Axiom and Bluewater Metals (SI) Ltd are considered as companies having comparatively large activities despite their payments being immaterial. Consequently, these two companies were included in the reconciliation scope.

According to the above, 8 mining companies were selected for the 2013 reconciliation exercise.

Amounts in SBD

For the extractive companies that have made payments falling below SBD one (1) million, they will be included in the EITI report through a unilateral disclosure of revenues streams collected by Government Agencies in accordance with the option 4.2 of EITI standard.

5.2.2. Extractive companies proposed for the 2013 reconciliation exercise

According to the previous section, Eight (8) mining companies will be selected for the reconciliation exercise. These companies are listed below:

N°	Mining Companies
1	St Barbara Mining Ltd (GRML)
2	SMM Solomon Limited
3	Nautilus Minerals Solomon Islands
4	Bluewater Metals (SI) Ltd
5	Axiom Mining Ltd
6	Pacific Porphyry (SI) Ltd
7	Solomon Sheet Steel Ltd
8	S.I Cement Products Limited

On 5 June 2014, the SIEINSG held a meeting and decided to exclude St Barbara Mining Ltd (GRML) and Pacific Porphyry (SI) Ltd from the reconciliation scope due to the following reasons:

- Due to the national disaster flooding events of 3 April 2014, St Barbara have indicated that they have not yet been able to access local records to complete the templates and are unable to participate to the EITI reporting process at this time. St Barbara resumed work in Solomon Islands during June 2014;
- Pacific Porphyry finalised its operations in 2013 and have no staff in Solomon Islands.

To address these exceptional circumstances, the EITI National Secretariat have consulted the EITI International Secretariat and EITI Reconciler to propose the following actions for the 2013 EITI Reports:

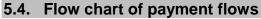
- the reconciliation report is submitted by 29 June 2014;
- the reconciliation report discloses payments received by SIG but does not reconcile payments made by St Barbara and Pacific Porphyry due to the exceptional circumstances outlined above;
- a supplementary report that reconciles payments made by the extractive companies during 2013 is prepared before the EITI validation date of 1 July 2015.

On 18 June 2014, St Barbara Mining Ltd sent a letter to confirm that the company is fully committed to meet its obligation under the SI EITI reporting requirements and that it will declare payments made to SIG during 2013 before the validation deadline.

5.3. Government Agencies

Based on the proposed list of extractive companies and payment streams, the Government Agencies which will be involved in the 2013 reconciliation exercise are detailed as follows:

Cen	Central Agencies								
1	Ministry of Finance & Treasury (MoFT)								
2	Inland Revenue Division (IRD)								
3	Customs and Excise Division (CED)								
4	Ministry of Mines, Energy and Rural Electrification (MMERE)								
5	Ministry of Commerce, Industry and Employment (MCIE)								
6	Central Bank of Solomon Islands (CBSI)								
7	National Provident Fund (NPF)								
Prov	vincial Government								
8	Central								
9	Choiseul								
10	Guadalcanal								
11	Isabel								
12	Makira Ulawa								
13	Malaita								
14	Rennell and Bellona								
15	Temotu								
16	Western								
F 4									



Gold Ridge	Royalties	Central Bank (CBSI)
	Mining License Fees	
	Prospecting Licence Fees	
	Gold Dealers License Fees	Ministry of Mines,
	Reconnaissance License Fees	Energy and Rural
	Alluvial License Fees	Electrification
	Special Site License Fees	(MMERE)
	Road Access License Fees	
	Building Material License Fees	
	Registration Fees	Miniatury of Commons
	Residence permits Fees	Ministry of Commerce, Industry and
	Work permits Fees	Employment (MCIE)
	Tax on Profit/Turnover Tax	
Extractive	Provisional Tax	
Sector	Additional Profits Tax	
	Property Taxes	
	Pay- As-You-Earn (PAYE)	Inland Revenue
	Withholdings Tax	Division (IRD)
	Sales Tax	
	Goods Tax	
	Stamp Duties	
	Export Duties	
	Import Duties	Customs and Excise
	Goods Tax	Division (CED)
	NPF	National Provident
	Taxes, Fees and other payments made to Provincial Government	Fund (NPF) Provincial Government

6. RECONCILIATION RESULTS

We present below detailed results of our reconciliation exercise, as well as differences noted between amounts paid by extractive companies and amounts received by Government Agencies. We have highlighted the amounts initially reported and the adjustments made following our reconciliation work, as well as the final amounts and unreconciled differences.

6.1. Reporting by extractive companies and Government Agencies

The tables below summarise the differences between the payments reported by extractive companies and receipts reported by the various Government Agencies.

The tables include consolidated figures based on the reporting templates prepared by every extractive company and Government Agency, the adjustments made by us following our reconciliation work and the residual, unreconciled differences. In order to keep the report size reasonable, detailed reconciliation reports for each company are included in Annex 3 of this report.

		Templates originally lodged		Adjustments			Final amounts			
No.	Company	Extractive company	Govt	Difference	Extractive company	Govt	Difference	Extractive company	Govt	Difference
1	SMM Solomon Limited	-	6,901,067	(6,901,067)	-	-	-	-	6,901,067	(6,901,067)
2	Nautilus Minerals Solomon Islands	2,747,220	2,897,720	(150,500)	-	-	-	2,747,220	2,897,720	(150,500)
3	Bluewater Metals (SI) Ltd	75,000	150,000	(75,000)	-	-	-	75,000	150,000	(75,000)
4	Axiom Mining Ltd	-	2,265,530	(2,265,530)	-	-	-	-	2,265,530	(2,265,530)
5	Solomon Sheet Steel Ltd	17,633,878	17,811,283	(177,405)	-	-	-	17,633,878	17,811,283	(177,405)
6	S.I Cement Products Limited	2,813,270	2,801,558	11,712	-	49,946	(49,946)	2,813,270	2,851,504	(38,234)
	Total	23,269,368	32,827,158	(9,557,790)	-	49,946	(49,946)	23,269,368	32,877,104	(9,607,736)

Amounts in SBD

6.2. Reconciliation by revenue stream

New	Tev	Templat	tes originally lo	dged	Adjustments			Final amounts		
No.		Company	Govt	Difference	Company	Govt	Difference	Company	Govt	Difference
	MMERE - MoFT- CBSI	2,749,720	2,812,777	(63,057)			-	2,749,720	2,812,777	(63,057)
1	Royalties	-	-	-	-	-	-	-	-	-
2	Mining License Fees	-	-	-	-	-	-	-	-	-
3	Prospecting Licence Fees	2,747,220	2,810,277	(63,057)	-	-	-	2,747,220	2,810,277	(63,057)
4	Gold Dealers License Fees	-	-	-	-	-	-	-	-	-
5	Reconnaissance License Fees	-	-	-	-	-	-	-	-	-
6	Alluvial License Fees	-	-	-	-	-	-	-	-	-
7	Special Site License Fees	-	-	-	-	-	-	-	-	-
8	Road Access License Fees	-	-	-	-	-	-	-	-	-
9	Building Material License Fees	2,500	2,500	-	-	-	-	2,500	2,500	-
	MCIE - MoFT	23,463	36,605	(13,142)	-	-	-	23,463	36,605	(13,142)
10	Registration Fees	2,903	-	2,903	-	-	-	2,903	-	2,903
11	Residence permits Fees	20,560	15,170	5,390	-	-	-	20,560	15,170	5,390
12	Work permits Fees	-	21,435	(21,435)	-	-	-	-	21,435	(21,435)
	IRD - MoFT	8,654,561	22,533,302	(13,878,741)	-	49,946	(49,946)	8,654,561	22,583,248	(13,928,687)
13	Tax on Profit/Turnover Tax	17,666	-	17,666	-	17,666	(17,666)	17,666	17,666	-
14	Provisional Tax	4,188,702	4,188,702	-	-	-	-	4,188,702	4,188,702	-
15	Additional Profits Tax	-	-	-	-	-	-	-	-	-
16	Property Taxes	-	-	-	-	-	-	-	-	-
17	Pay- As-You-Earn (PAYE)	1,714,255	5,511,676	(3,797,421)	-	-	-	1,714,255	5,511,676	(3,797,421)
18	Withholdings Tax	-	2,745,754	(2,745,754)	-	-	-	-	2,745,754	(2,745,754)
19	Sales Tax	391,105	391,105	-	-	-	-	391,105	391,105	-
20	Goods Tax	2,342,833	9,696,065	(7,353,232)	-	32,280	(32,280)	2,342,833	9,728,345	(7,385,512)
21	Stamp Duties	-	-	-	-	-	-	-	-	-
	CED - MoFT	10,705,890	4,197,528	6,508,362	-	-	-	10,705,890	4,197,528	6,508,362
22	Export Duties	-	-	-	-	-	-	-	-	-
23	Import Duties	10,705,890	3,052,679	7,653,211	-	-	-	10,705,890	3,052,679	7,653,211
24	Goods Tax (CED)	<u> </u>	1,144,849	(1,144,849)	-	-	-	-	1,144,849	(1,144,849)
	National Provident Fund	1,057,400	2,346,946	(1,289,546)	-	-	-	1,057,400	2,346,946	(1,289,546)
25	NPF	1,057,400	2,346,946	(1,289,546)	-	-	-	1,057,400	2,346,946	(1,289,546)

Amounts in SBD

Moore Stephens LLP

No.	Тах	Templates originally lodged		Adjustments			Final amounts			
NO.		Company	Govt	Difference	Company	Govt	Difference	Company	Govt	Difference
	Provincial Government	78,333	900,000	(821,667)	-	-	-	78,333	900,000	(821,667)
26	Taxes, Fees and other payments made to Provincial Government	78,333	900,000	(821,667)	-	-	-	78,333	900,000	(821,667)
	Government Agencies	-	-	-	-	-	-	-	-	-
27	Other Taxes, Fees and others payments made to Government	-	-	-	-	-	-	-	-	<u> </u>
	Total	23,269,367	32,827,158	(9,557,791)	-	49,946	(49,946)	23,269,367	32,877,104	(9,607,736)

Unadjusted residual differences are detailed in Section 6.4 of this report.

6.3. Reconciliation adjustments

6.3.1. Adjustments to companies templates

No adjustments to companies' templates have been made.

6.3.2. Adjustments to Government Agencies templates

The adjustments made to the amounts reported by Government Agencies can be summarised as follows:

Adjustments to Government receipts	SBD
Omission from template by Government Agency	204,848
Receipts reported but outside the reporting period (1 January to 31 December 2013)	(154,902)
Total added to amounts originally reported	49,946

All adjustments made are relating to amounts incorrectly reported by IRD. We made the requisite adjustments to declared receipts based on review of the supporting documents.

The table below provides an analysis of these adjustments by tax:

	Taxes	Tax not reported by the Government	Tax received outside the period covered	Total
IRD	Tax on Profit/Turnover Tax	17,666	-	17,666
IKU	Goods Tax	187,182	154,902)	32,280
	Total	204,848	(154,902)	49,946

6.4. Unreconciled discrepancies

Following our adjustments, the total unreconciled residual differences on payments amounted to SBD (9,607,736). The unreconciled differences can be analysed as follows:

			R	Reasons for differences	ns for differences			
Company	Difference after adjustment	Not Material < SBD 10 k	Reporting Template not submitted by taxpayer	Tax not reported by the extractive company	Tax not reported by the GA	Supporting schedule not submitted by taxpayer		
SMM Solomon Limited	(6,901,067)	-	(6,901,067)	-	-	-		
Nautilus Minerals Solomon Islands	(150,500)	(500)	-	(150,000)	-	-		
Bluewater Metals (SI) Ltd	(75,000)	-	-	(75,000)	-	-		
Axiom Mining Ltd	(2,265,530)	-	(2,265,530)	-	-	-		
Solomon Sheet Steel Ltd	(177,405)	363	-	(192,910)	20,560	(5,418)		
S.I Cement Products Limited	(38,234)	3,302	-	(146,667)	105,131	-		
Total	(9,607,736)	3,165	(9,166,597)	(564,577)	125,691	(5,418)		

Government

Revenues

68%

7. REPORTED DATA

7.1. Analysis of Government revenues

7.1.1. Analyses of payments by companies' contribution

The analysis of Government revenues by companies' contribution indicates that 3 companies contributed approximately 21% of the total Government revenues in 2013 and St Barbara Mining Ltd (GRML) accounts for almost 68% of the country's extractive revenues for the same period.

TOP 3 Extractive Companies

- Solomon Sheet Steel Ltd
- SMM Solomon Limited
- Nautilus Minerals Solomon Islands
- Other companies included in the scope of reconciliation
- St Barbara Mining (not reconciled)
- Pacific Porphyry (not reconciled)
- Other companies (not reconciled)

The list of payments by company's contribution is shown in the table below:

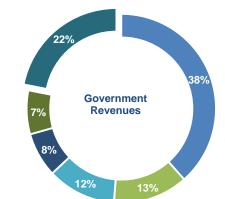
	Amo	ounts in SBD
Company	Government revenues	% of total payment
Solomon Sheet Steel Ltd	17,811,283	13.7%
SMM Solomon Limited	6,901,067	5.3%
Nautilus Minerals Solomon Islands	2,897,720	2.2%
S.I Cement Products Limited	2,851,504	2.2%
Axiom Mining Ltd	2,265,530	1.7%
Bluewater Metals (SI) Ltd	150,000	0.1%
St Barbara Mining (not reconciled)	87,971,282	67.6%
Pacific Porphyry (not reconciled)	8,193,705	6.3%
Other companies (not reconciled)	1,101,253	0.8%
Total extractive sector	130,143,344	100.0%

7.1.2. Analyses of payments by flows contribution

The analysis of the payments by flow contribution show that the TOP 5 Taxes contributed towards 75% of the total Government extractive revenues. We also note that Goods Tax accounts for a significant portion of total government revenue (29%).

TOP 5 Extractive Companies

- Pay- As-You-Earn (PAYE)
- Import Duties
- NPF
- Withholdings Tax
- Goods Tax
- Other taxes



The list of payments by flows contribution is shown in the table below:

	A	mounts in SBD
Тах	Government revenues	% of total payment
Pay- As-You-Earn (PAYE)	50,040,369	38.5%
Import Duties	16,664,879	12.8%
NPF	15,299,680	11.8%
Withholdings Tax	9,896,747	7.6%
Goods Tax	9,728,345	7.5%
Export Duties	9,347,524	7.2%
Royalties	8,591,961	6.6%
Provisional Tax	4,248,898	3.3%
Prospecting Licence Fees	2,975,151	2.3%
Taxes, Fees and other payments made to Provincial Government	1,350,000	1.0%
Goods Tax (CED)	1,170,934	0.9%
Sales Tax	391,105	0.3%
Residence permits Fees	183,110	0.1%
Work permits Fees	122,325	0.1%
Other Taxes, Fees and others payments made to Government	90,000	0.1%
Gold Dealers License Fees	18,000	0.0%
Tax on Profit/Turnover Tax	17,666	0.0%
Building Material License Fees	4,750	0.0%
Registration Fees	1,800	0.0%
Stamp Duties	100	0.0%
Total extractive sector	130,143,344	100.0%

7.1.3. Analyses of revenues by Government Agencies

In 2013, IRD collected the largest value of receipts included in the reconciliation followed by the CED as shown in the table below:

	A	mounts in SBD
Government Agencies	Government revenues	% of total payment
Inland Revenue Division (IRD)	74,323,229	57.1%
Customs and Excise Division (CED)	27,183,337	20.9%
National Provident Fund (NPF)	15,299,680	11.8%
Central Bank of Solomon Islands (CBSI)	8,591,961	6.6%
Ministry of Mines, Energy and Rural Electrification (MMERE)	2,997,901	2.3%
Provincial Government	1,350,000	1.0%
Ministry of Commerce, Industry and Employment (MCIE)	397,235	0.3%
Total extractive sector	130,143,344	100.0%

7.1.4. Unilateral disclosure of revenues by Government Agencies

Government Agencies were requested to disclose unilaterally the revenue streams collected from companies not included in the scope of reconciliation in accordance with option of the EITI Standard. The contribution of the extractive companies, not included in the scope of reconciliation is shown in the table below:

	Amounts in SBD
Тах	Government revenues
St Barbara Mining Ltd (GRML)	87,971,282
Pay- As-You-Earn (PAYE)	39,748,334
Import Duties	13,601,573
NPF	10,865,271
Export Duties	9,299,626
Royalties	8,591,961
Withholdings Tax	5,581,877
Taxes, Fees and other payments made to Provincial Government	150,000
Residence permits Fees	65,500
Work permits Fees	62,640
Prospecting Licence Fees	4,500
Pacific Porphyry (SI) Ltd	8,193,705
Pay- As-You-Earn (PAYE)	4,701,166
NPF	1,777,026
Withholdings Tax	1,400,551
Taxes, Fees and other payments made to Provincial Government	150,000
Prospecting Licence Fees	116,256
Goods Tax (CED)	22,659
Import Duties	9,194
Work permits Fees	8,685
Residence permits Fees	7,840
Provisional Tax	278
Stamp Duties	50
Other companies disclosed unilaterally	1,101,253
NPF	310,438
Withholdings Tax	168,565
Taxes, Fees and other payments made to Provincial Government	150,000
Residence permits Fees	94,600
Other Taxes, Fees and others payments made to Government	90,000
Pay- As-You-Earn (PAYE)	79,192
Provisional Tax	59,918
Export Duties	47,898
Prospecting Licence Fees	44,118
Work permits Fees	29,565
Gold Dealers License Fees	18,000
Goods Tax	3,427
Building Material License Fees	2,250
Registration Fees	1,800
Import Duties	1,432
Stamp Duties	50
Total extractive sector	97,266,240

7.2. Social payments

The companies were requested to report social payments and transfers made during 2013. We set out in the table below the amounts reported by the extractive companies:

No.	Company	Cash Payments	In Kind Payments	Total
1	Bluewater Metals (SI)	60,000	-	60,000
	Total	60,000	-	60,000

The social payments issued by Bluewater Metals (SI) Ltd during 2013 were related to a housing project regarding Tsunami.

7.3. Production declared by CBSI

The companies and Governments Agencies were requested to report volumes of production and exports and annual amounts of products exported during 2013. We have only obtained the volumes of production from CBSI. We set out in the table below the volumes of produced Gold and Silver as reported by CBSI:

Company	Gold (oz)	Silver (oz)
St Barbara Mining Ltd (GRML)	54,243.22	18,746.27
Total	54,243.22	18,746.27

7.4. Subnational transfers

According to the Agreement signed between the Government and the Solomon Islands' sole operational mine (Gold Ridge), the Government shall establish funds to receive payments of royalties for the benefit of the Gold Ridge landowners (80%) and the Provincial Government (20%).

As a result the reporting template included a separate section to be filled in by CBSI for the transfers made to the landowners and the Provincial Government.

Type of Tax	Legal reference	Description
Sub-national Transfer		
Transfers to Landowners	GRML Agreement	The Government shall establish funds to receive payments of royalties for the benefit of the Gold Ridge landowners (80% of royalties collected)
Transfers to Provincial Government	GRML Agreement	The Government shall establish funds to receive payments of royalties for the benefit of the Gold Ridge Provincial Government (20% of royalties collected)

The amount of royalties and subnational transfers reported by CBSI during 2013 is detailed in the following table:

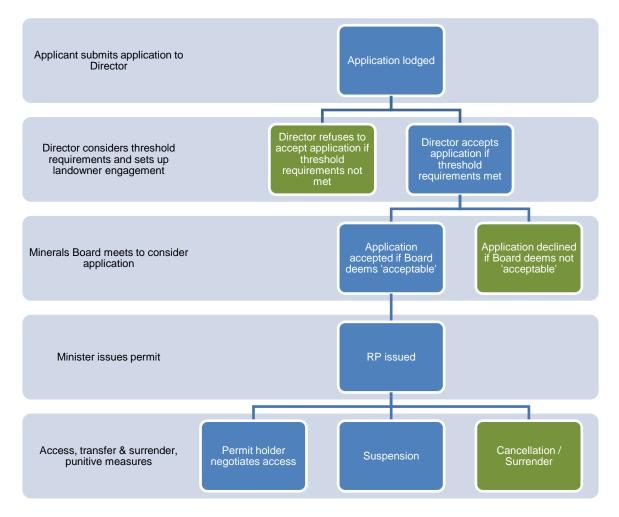
Subnational transfers	SBD
Royalties submitted by CBSI	8,591,961
Transfers to Landowners	443,760
Transfers to Provincial Government	5,872,604
Total Subnational transfers	6,316,364

8. REVIEW OF THE MINING LICENCES' ISSUANCE PROCESS

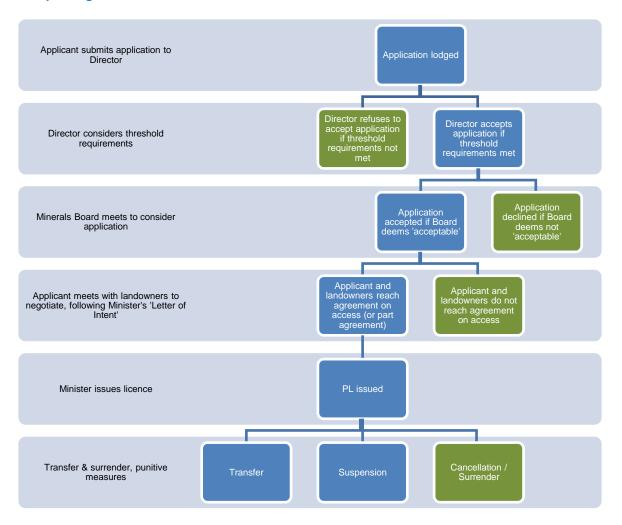
8.1. Issuance process

Three types of licence are available to the large-scale operators: Reconnaissance Permits, Prospecting Licence and Mining Lease. The issuance process for these three licences is dictated by the Mines and Minerals Act 1996 and the Mines and Minerals (Amendment) Regulation of 1999. The diagrams below summarise the issuance process for each type of licence:

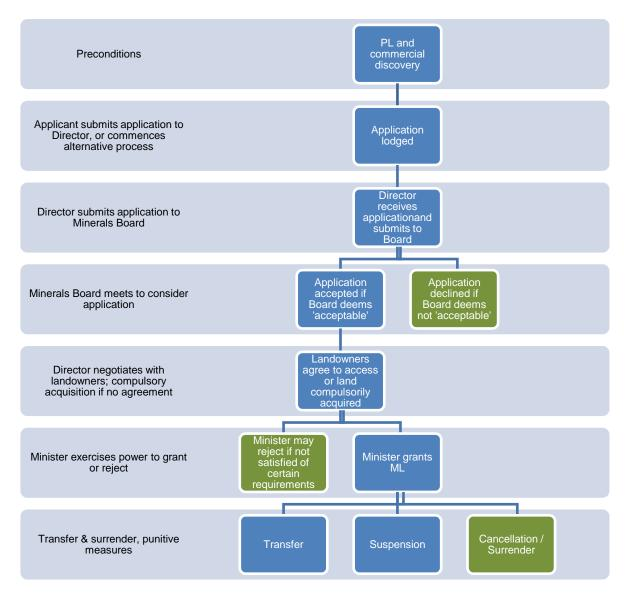
Reconnaissance Permits



Prospecting Licence



Mining Lease



8.2. Review of the issuance process

During the fieldwork, we conducted an interview with officials of the MMERE in order to have a clear understanding of the different steps undertaken during the issuance process of the different types of licences. We explained that this phase of our work is carried out to verify if the designed process operated effectively during 2013. For this purpose, we selected a sample of 10 Prospecting Licences awarded during 2013 and we requested the following documents in order to assess the compliance of the procedures applied with the terms and conditions of the Mines and Minerals Act 1996 and the Mines and Minerals (Amendment) Regulation of 1999:

- Application Form;
- Receipt of fee payment that should be accompanied to the Application Form;
- Minutes of the Board Meeting;
- Letter of Intent;
- Information to the applicant if Application refused;
- Agreement between the Applicant and the landowners;
- The Prospecting Licence Awarded; and

• Transmission of the Prospecting License by the Director to the Provincial Secretary of the Province.

After the review of the documents received, we raised the following findings:

- some requested documents were not provided by MMERE;
- all agreements between landowners and minutes of the board meeting were not provided by MMERE for confidentiality reasons; and
- some application forms were not signed and dated by the Director of Mines as requested by MMA Section 20.

As a result we were unable to verify if the issuance process is compliant to the MMA and MMR.

9. RECOMMENDATIONS

8.1 Lack of EITI Database

It appeared that to date the SIEITI Secretariat does not have a comprehensive database of all extractive companies operating in the extractive sector. This is due to the lack of formal communication procedures between the Secretariat and Government Agencies with regard to active extractive companies.

Accordingly, SIEITI did not have the list of active companies along with their TIN, activity status (exploration or production stage), active licenses and the type of minerals extracted.

We recommend that, in the first instance, each Government Agencies selected for the reconciliation work maintains an updated database of all extractive companies operating in the extractive sector. To this end, we believe it is vital that any new entrants to the extractive sector are registered before or at the same time as they obtain their operating licence.

The Secretariat should then liaise with the Government Agencies to ensure it obtains adequate information in real time and updates the database regularly. A quarterly review with the Government Agencies of the list of extractive companies licensed to operate in the sector is also recommended.

8.2 Weaknesses in the scoping study

We noted several weaknesses in the scoping study conducted in cooperation with the EITI National Secretariat and MSG as follows:

Reporting Entities

In accordance with the ToRs there are 35 companies registered in the mining sector. We are informed that the taxes collected from the 34 prospecting companies amounted to 0.01% of the total revenue collected in the mining sector. The MSG prepared the scoping study and included the only production company and 4 prospecting companies. We are informed that the 4 prospecting companies were selected on the basis that they were actively prospecting and thus participating in the mining sector. This basis of selection is somewhat biased as it is difficult to measure such activity and this method of selection could not necessarily give a representative sample for the reconciliation exercise.

We have requested the underlying figures from the Solomon Islands Inland Revenue as well as Customs and Excise Division and the Ministry of Mines Energy and Rural Electrification in order to ascertain that the amount of revenue collected by the government from these 34 prospecting companies are actually immaterial (0.01%). However, the figures received show that the sole production company (GRML) contributes only 72.73% of mining revenue.

We also note that the data compiled by MSG is based the total government revenue contribution in 2013 only, while 2012 has apparently been left out. This situation does not exclude the possibility that some companies could have paid more taxes in 2012. As a result, such companies would have been eliminated from the sample de facto.

The Ministry of Mines Energy and Rural Electrification provided a list of licences granted to companies in 2012 and 2013. We note that, with regard to one reporting company (Axiom), the licence presented in the scoping study related to 2014 but the Ministry of Mines subsequently informed us that this Reporting Company should be excluded from the scope. However, following discussions held with the company officials, we are informed that Axiom did pay taxes previously and they are in possession of others licences. As a result, we have reinstated Axiom as part of the reporting entities within our scope.

We recommend for the future, that all data regarding licences and fees are fully reviewed when preparing the scoping study in order to ensure the completeness of the list of payments which were received during the period covered by the reconciliation.

Revenue streams

The scoping study did not include payments to Provincial Governments. We note that there are nine provincial governments (Ministry of Provincial Government and Institutional Strengthening website) which are empowered (by the Provincial Government Act 1997) to pass ordinances at their level. One of the taxes charged at provincial level is the Business Licence Fee, which was not reported on the tax template.

We were unable to meet representatives of the Ministry of Provincial Government and Institutional Strengthening in order to assess the materiality of this revenue stream.

In view of the above, we recommend, for the future, that this income stream is reconciled, but rather reported unilaterally by the reporting companies and presented in the reconciliation report for information purposes only. Going forward, these must be reported by both parties and should be reconciled.

Reporting templates

The reporting template did not include payment details for each tax. It only showed annual figures.

Details of payments are vital data for completion of the reconciliation exercise. All companies and Government Agencies should be instructed to send their detailed schedules after the start of the reconciliation exercise. It would have been more efficient and would have saved time if all reporting entities were requested to send details of their payments along with their reporting templates.

In addition, we noted that templates lacked necessary information for the reconciliation exercise such as the tax identification number and the type of licences.

We further note that some taxes were included twice in the reporting template such as Withholdings of rent lease and professional services.

Detailed schedules should be requested with the templates and instructions for filling in the templates should be prepared and sent along with the templates. To ensure better efficiency of the reconciliation process, SIEITI could arrange for a workshop where all stakeholders are invited in order that the reconcilers are able to explain the contents of the templates provide to them with the instructions and explain their expectations.

8.3 Lack of audit certificates

Although it was clearly stated during in the Instructions for the preparation of Reporting Templates that extractive companies should submit their tax templates accompanied by an audit certificate, we note that all companies did not comply with this requirement.

Similarly, the Government Agencies' tax templates should have been certified by the Auditor General but we note that this was not done for all Government Agencies. However, we were informed by the Auditor General that he will not be able to certify the reporting templates and to issue a letter to confirm that the Government Entities reporting were audited under International Standards. The Auditor General stated during our meeting that the lack of available human resources and the short deadline to meet do not allow him to provide the requested certification.

We recommend for the forthcoming exercises that the extractive companies comply with this requirement, failing which SIEITI should apply sanctions against them. With regard to the Governmental Agencies, it is recommended that reliable and auditable data is presented to the Office of Auditor General before the Reconcilers start the 3rd verification exercise.

8.4 Lack of understanding and commitment on EITI principles by some stakeholders

We note that some stakeholders involved in the reconciliation process (extractive companies and Government Agencies) do not have a good understanding and knowledge of EITI, its international significance and Solomon Islands' membership. Certain stakeholders do not understand the

management structure of EITI in Solomon Islands, what the regulations governing the process are, what their own role and involvement is in the reconciliation exercise, and, most of all, the importance of the data they are providing. Considerable time was taken to explain the EITI process and reconciliation to management, accountants from extractive companies and some officials within Government Agencies.

At the beginning of the reconciliation work, IRD was unable to provide some of data requested to the Reconcilers, citing confidentiality reasons—this was later resolved after the required authority was provided by the relevant Minister. The company SMM Solomon Ltd, which is a member of SIEINSG refused to provide the Reporting Template. Requirement No. 8 of 2011 EITI Rules stipulates that Government should "remove obstacles to the implementation of the EITI" by issuing a waiver of confidentiality clauses in contracts with the companies to permit the disclosure of revenues

The success of a reconciliation exercise relies on the engagement of all stakeholders. Requirement No. 2 of 2011 EITI Rules stipulates that the Government is required to commit to work on the implementation of the EITI. As a result, all Government Agencies should be aware of the commitment of Solomon Islands with EITI. Requirement No. 7 of 2011 EITI Rules stipulates that the Government is required to engage companies in the implementation of the EITI. This means that all extractive companies should adhere to the EITI process and provide necessary assistance and cooperation when required.

Although the EITI Work Plan includes a communication strategy with community outreach and engagement, workshops, travel to provinces, etc, we recommend that SIEINSG improves the communication strategy and creates an awareness campaign in relation to EITI, its role and benefits in order to sensitise all stakeholders of the importance of the EITI process and more specifically the reporting entities (extractive companies and Government Agencies).

8.5 Timing of the reconciliation work

The reconciliation work started in May 2014 and the report has to be prepared by the administrator and approved by SIEINSG in June 2014. The duration between the beginning of the reconciliation works and the submission of the draft report only lasted one (1) month.

Although we noted that EITI stakeholders were committed to meet the deadlines, some information was not prepared in time due to the tight timeframe. Accordingly, some templates remained uncertified and some discrepancies remained unresolved. Had SIEINSG allowed more time for the reconciliation, these discrepancies could have been resolved.

We recommend for the future that the timing of the reconciliation exercise is better planned in the year in order to allow for more time for resolving discrepancies and the preparation of the Reconciler's report.

8.6 Communication enhancement

It appeared that to date the SIEITI Secretariat does not have a website including a clear communication, data and information about the EITI in Solomon Islands.

We recommend that the SIEITI prepare a website including a portal in which all data and documents are published in order to enable better dissemination and to a wider audience. It is worth noting that a dedicated website is planned for construction in the Work Plan.

ANNEXES

Annex 1 Reporting template and Supporting Schedule



Data Sheet (*)

Name of the Entity	
TIN	

00/
- 0%

Secondary activities	
Please state if the last financial	

statements have been audited (yes/no)	
Name of the last financial statements Auditor	

(*) This sheet must be filled in by extractive companies only

EITI PAYMENT/RECEIPT REPORT (From 1 January 2012/2013 to 31 December 2012/2013)



A-Basic information

Name of the Entity (Extractive company / Government Entity)		
TIN		
Licence No.	1.	Type of licence
	2.	Type of licence
	3.	Type of licence
	4.	Type of licence
Reporting template prepared by		Position
Email address		Tel.

B- Direct Payments/Revenues

D-1	Turner of Text	Paid/Receiv	/ed Amount	O amount of the
Ref.	Type of Tax	SBD	USD	Comments
MMERE	- MoFT- CBSI			
1	Royalties			
2	Mining License Fees			
3	Prospecting Licence Fees			
4	Gold Dealers License Fees			
5	Reconnaissance License Fees			
6	Alluvial License Fees			
7	Special Site License Fees			
8	Road Access License Fees			
9	Building Material License Fees			
MCIE - N	noFT			
10	Registration Fees			
11	Residence permits Fees			
12	Work permits Fees			
IRD - M c)FT			
13	Tax on Profit/Turnover Tax			
14	Provisional Tax			
15	Additional Profits Tax			
16	Property Taxes			
17	Pay- As-You-Earn (PAYE)			
18	Withholdings Tax			
19	Sales Tax			
20	Goods Tax			
21	Stamp Duties			
CED - M				
22	Export Duties			
23	Import Duties			
24	Goods Tax			
	I Provident Fund		1	
25	NPF			
	ial Government		-	
26	Taxes, Fees and other payments made to Provincial Government			
	nent Entities		-	1
27	Other Taxes, Fees and others payments made to Government (*)			
Total pag	yments	-	-	

C- Production

MMERE	- MoFT	Qty	Comments
1			
2			
3			
4			
5			

D- Export

CED - M	oFT	Qty	Value SBD	Value USD	Comments
1					
2					
3					
4					
5					

E- Social responsibility (*)

Social F	Payments	SBD	USD	Comments
28	Corporate Social Responsibility cash payments			
29	Corporate Social Responsibility in-kind payments			

F- Subnational Transfer (**)

Subnati	onal Transfer	SBD	USD	Comments
30	Transfers to Landow ners			
31	Transfers to Provincial Goverement			

(*) These sections should be filled in by extractive companies only (**) These sections should be filled in by Governéent Entities only

Confidentiality - All information provided on this form shall be treated on a confidential basis and is only for the use of the Reconciler and Government solely for the purposes of EITI Reporting requirements. Other than information disclosed in the EITI Report, no information shall be disclosed to any third party without the disclosing party's written consent, unless disclosure is required by law.

Management sign-off

I acknow ledge for and on behalf of the above Entity's responsibility for the truthful and fair presentation of the attached reporting template in accordance with the reporting instructions. Specifically, I confirm the following: 1. The information provided in respect of amounts paid/received is complete and has been faithfully extracted from the Entity accounting records;

- 2. All amounts paid/received are supported by genuine receipts and substantiated by documentary evidence;
- 3. The amounts paid/received exclude payments/income made before 1 January 2012/2013 and payments/income made after 31 December 2012/2013;

4. The classification of amounts paid/received on each line is accurate and does not include amounts due to be reported on other line;

5. The amounts paid/received do not include amounts paid/received on behalf of other Entities;

6. The amounts paid/received only include amounts paid/received by the Entity;

7. The accounts of the Entity on which the figures are based have been audited and an unqualified audit opinion issued.

 Name
 Position
Signature and Stamp

Auditors Certification

l, (name), registered external auditor, have examined the foregoing SI EITI reporting template of (insert name of Mining Company/Government Agency) and can confirm that I have tested the completeness and accuracy of the extraction of the payments data included on the reporting template from the audited accounting records/financial statements of the Entity for the period(s) [stat dates] under International Auditing Standards.

Based on this examination, we confirm that the transactions reported therein are in accordance with instructions issued by TEITI, are complete and are in agreement with the books of account for the respective period.

Name
 Position within the Audit firm
 Name of the Audit Firm (if applicable)
 Address of the Audit Firm (or Auditor)
 Signature and Stamp



Template for payment flow details (*)

(From 1 January 2012/2013 to 31 December 2012/2013)

Name of the Entity (Extractive company /	
TIN	
Prepared by	

Date	Receipt No.	Payment description / tax name	Amount SBD	Amount USD
		T - (- 1		
		Total	-	-

(*) If more convenient, the supporting schedules can be prepared in another format or be in the form of computer print outs or typed lists. How ever, they must contain the same information. Critical information that should be included is the official receipt number and payment date as without this, it will be very difficult to trace the payment/receipt in the records of the extractive company or Government Entity.



Template for social payments details (*) (From 1 January 2012/2013 to 31 December 2012/2013)

Name of the Entity	
TIN	
Prepared by	

Date	Type/kind of contribution	Location of expenditure	Paid to	Amount SBD	Amount USD
			Total	-	-

(*) This template must be filled in by extractive companies only



Template for production details

(From 1 January 2012/2013 to 31 December 2012/2013)

Name of the Entity	
TIN	
Prepared by	

Date/month of production	Type/Quality of Mineral/Product	Field/Licence	Unit	Quantity
		Total	-	-
		TUtai	-	-

(*) This template must be filled in by extractive companies only



Template for exportation details (From 1 January 2012/2013 to 31 December 2012/2013)

Name of the Entity	
TIN	
Prepared by	

Date/month of	Type/Quality of Minerlas	Field/licence	Unit	Quantity	Value	Value
exportation	Type/Quality of Willerias	Field/licefice	Unit	Quantity	(SBD)	(USD)
		Total	-	-	-	-

	e for Subnational Tra			204.2)
-rom 1	January 2012/2013 t	o 31 Dece	mber 2012/2	2013)
ame of the E	ntity			
N				
repared by				
Date	Type /kind of contribution	Paid to	Amount SBD	Am ount USD
	Total	-	-	
*) These secti	ions should be filled in by Governéent	Entities only		

Annex 2 List of mining companies paying taxes below the materiality threshold

N°	Other Companies	N°	Exporters
1	Honiara Holdings Ltd	N 1	Jennifer Sifoni
2	Australian Resource Management (ARM) Pty	2	Canada Sunny (SI) Co Ltd
2	Eastern Porphyry (SI) Ltd	2	Zheng Enterprises Ltd
4	Solomon Bauxite Limited	4	Wilfred Baetalua
4	Asia Pacific Investment Development Ltd	4 5	Micheal Bosa
	Solomon Resources Ltd		Joe Hoasihau
6 7	Investment on Resources of Solomon Islands Co.	6 7	Island Gold
8	Guadalcanal Resources Pty Ltd	8 9	Mary Makau
9	Solomon Alluvial Mining Ltd		Chen Zhen Company Ltd
10	Guadalcanal Exploration Pty Ltd	10	Philip Neisa
11	5, ,	11	
_	Solomon Commodities Ltd	12	MR MICHEAL TSINGOLIS
	Tymnah Mineral Resources Pty Ltd	13	LSE Store
	Global Ore Pty Ltd	14	Henry Matoku
	Nepia and Wasara Mining Ltd	15	Japhet Fatai Olofia
	Au Capital Mining	16	Nazar Gold (SI) Limited
1	Sol-Sing Marine Enterprises Ltd	17	Geoffery Hanaria
	South Pacific Minerals Ltd	18	Landends Ltd
_	Omex Resources Ltd	19	Jackson Holosiui
	Worldlink Minerals Ltd	20	Peter Likai
	Minerva Investment Ltd	21	Mr Thomas Roubas
	Linc Corporation Ltd	22	PAWEL MISIEC
	Worldlink Gold and Copper Ltd	23	Maxi Hura
	Solomon Mining Resources Ltd	24	Kingdom Jewellery Company Ltd
25	Oriental New Energy Group Co. Ltd	25	Fred Navi Koelua
26	Sino Solomon Resources Group Co. Ltd	26	Hon Bradley Tovosia
27	Solomon Islands Gold Pty Ltd		
28	SIPIC (Solomon Islands Property Investment		
29	PT Mega Bintang Borneo Ltd		
30	Phoenix International (SI) Limited		
31	Solomon Islands Cement Ltd		
32	Red Devil		

33 BJM International Ltd

Annex 3 Reconciliation sheet by company

YER NAME
YER IDENTIFICATION NUMBER (TP
E NO/TYPE

	SMM Solomon Limited	MINERAL EXTRACTED	PRODUCTION
ON NUMBER (TPIN)	1016790		

		Per Company			Per Government	Govt Agency	Final		
Tax name	Original	Adjust	Final	Original	Adjust	Final		Diff.	
Tax name	1 Or CO	2 Adj CO	3 Final CO	4 Or Gov	5 Adj Gov	6 Final Gov	7 Govt Agency	8 Diff	í.
MMERE - MoFT- CBSI									
Royalties			-			-			-
Mining License Fees			-			-			-
Prospecting Licence Fees			-	14,547.20		14,547.20	MMERE	- 14	4,547.20
Gold Dealers License Fees			-			-			-
Reconnaissance License Fees		~	-		~~~~~~~~~~~~~~~~~~~~~~~~~~~~~~~~~~~~~~~	-			-
Alluvial License Fees			-			-			-
Special Site License Fees	000000000000000000000000000000000000000		-			-			-
Road Access License Fees			-			-			-
Building Material License Fees	200000000000000000000000000000000000000		-			-		000000000000000000000000000000000000000	-
MCIE - MoFT									-
Registration Fees			-			-			-
Residence permits Fees			-	10,670.00		10,670.00	MCIE	- 10	0,670.00
Work permits Fees			-	13,050.00	***************************************	13,050.00	MCIE	- 13	3,050.00
IRD - MoFT									-
Tax on Profit/Turnover Tax			-			-			-
Provisional Tax			-			-			-
Additional Profits Tax			-			-			-
Property Taxes			-			-			-
Pay- As-You-Earn (PAYE)			-	3,134,849.75		3,134,849.75	IRD	- 3,134	4,849.75
Withholdings Tax			-	2,109,099.54		2,109,099.54	IRD	- 2,109	9,099.54
Sales Tax			-			-			-
Goods Tax			-			-			-
Stamp Duties			-			-			-
CED - MoFT									
Export Duties			-			-			
Import Duties	*****		-	139,589.70		139,589.70	CED	- 139	9,589.70
Goods Tax (CED)			-	571,432.72		571,432.72	CED		1,432.72
National Provident Fund	-								
NPF			-	757,827.67		757,827.67	NPF	- 757	7,827.67
Provincial Government	-								
Taxes, Fees and other payments made			-	150,000.00		150,000.00	Guadalcanal province	- 150	0,000.00
Government Entities	-								,,
Other Taxes, Fees and others									
payments made to Government			-			-			-
Total payments	-	-	-	6,901,066.58	-	6,901,066.58		- 6,901	1,066.58

TAXP	AYER NAME AYER IDENTIFICATION NUMBER (TPIN) CE NO/TYPE	Nautilus Minerals Solo 1035915	mon Islands		MINERAL EXTRACTED	D	PRODUCTION		
			Per Company			Per Government		Govt Agency	Final
Tax	Tax name	Original	Adjust	Final	Original	Adjust	Final		Diff.
Тах	Tax name	1 Or CO	2 Adj CO	3 Final CO	4 Or Gov	5 Adj Gov	6 Final Gov	7 Govt Agency	8 Diff.
	MMERE - MoFT- CBSI								
1	Royalties			-			-		-
2	Mining License Fees			-			-		
3	Prospecting Licence Fees	2,747,220.00		2,747,220.00	2,747,720.00		2,747,720.00	MMERE	- 500.00
4	Gold Dealers License Fees			-			-		-
	Reconnaissance License Fees			-			-		
6	Alluvial License Fees			-			-		-
7	Special Site License Fees			-			-		-
8	Road Access License Fees	******		-			-		-
9	Building Material License Fees			-			-		-
	MCIE - MoFT								-
	Registration Fees			-			-		-
	Residence permits Fees			-			-		
12	Work permits Fees			-			-		-
10	IRD - MoFT								-
13	Tax on Profit/Turnover Tax			-			-		-
14	Provisional Tax			-			-		-
15	Additional Profits Tax			-			-		-
	Property Taxes Pay- As-You-Earn (PAYE)			-			-		-
17	Withholdings Tax			-			-		-
18	Sales Tax			-			-		
19 20	Goods Tax			-			-		-
20	Stamp Duties			-			-		-
21	CED - MoFT			-			-		-
22	Export Duties			_					-
23	Import Duties			-			-		-
	Goods Tax (CED)			-			-		-
- /	National Provident Fund	-							
25	NPF			-			-		-
	Provincial Government	-							
26	Taxes, Fees and other payments made			-	150,000.00		150,000.00	Guadalcanal province	- 150,000.00
	Government Entities	-							
07	Other Taxes, Fees and others								
27	payments made to Government			-			-		-
	Total payments	2,747,220.00	-	2,747,220.00	2,897,720.00		- 2,897,720.00		- 150,500.00

YER NAME	Bluew ater Metals (SI) L	td		MINERAL EXTRACTED	0	PRODUCTION			
YER IDENTIFICATION NUMBER (TPIN)	1029831								
CE NO/TYPE	Various		Prospecting						
			Mining						
						•			
		Per Company			Per Government		Govt Agency		Final
Tax name	Original	Adjust	Final	Original	Adjust	Final			Diff.
Tax name	1 Or CO	2 Adj CO	3 Final CO	4 Or Gov	5 Adj Gov	6 Final Gov	7 Govt Agency		8 Diff.
MMERE - MoFT- CBSI									
Royalties			-			-			-
Mining License Fees			-			-			-
Prospecting Licence Fees			-			-			•
Gold Dealers License Fees			-			-			-
Reconnaissance License Fees			-			-			
Alluvial License Fees			-			-			-
Special Site License Fees			-			-		0001000100010	
Road Access License Fees			-			-			
Building Material License Fees			-			-		2001000000000	-
MCIE - MoFT									
Registration Fees			-			-			·
Residence permits Fees			-			-		*******	
Work permits Fees			-			-			•
IRD - MoFT									-
Tax on Profit/Turnover Tax			-			-			
Provisional Tax			-			-			
Additional Profits Tax			-			-		~~~~~~~~~~~~~~~~~~~~~~~~~~~~~~~~~~~~~~~	•
Property Taxes			-	~~~~~~~~~~~~~~~~~~~~~~~~~~~~~~~~~~~~~~~		-			•
Pay- As-You-Earn (PAYE)			-			-			
Withholdings Tax			-			-		*******	
Sales Tax			-			-			
Goods Tax			-			-			•
Stamp Duties			-			-		000000000000000000000000000000000000000	
CED - MoFT									
Export Duties			-			-			
Import Duties	*****		-			-			
Goods Tax (CED)			-			-			
National Provident Fund	-								
NPF			-			-			· · · ·
Provincial Government	-								
Taxes, Fees and other payments made	75,000.00		75,000.00	150,000.00		150,000.00	Guadalcanal province	-	75,000.00
Government Entities			. 0,000.00						. 0,000.00
Other Taxes, Fees and others									
payments made to Government			-			-			
Total payments	75,000.00		75,000.00	150,000.00		150,000.00		_	75,000.00

TAXP	AYER NAME	Axiom Mining Ltd			MINERAL EXTRACTED)	PRODUCTION			
ТАХРА	AYER IDENTIFICATION NUMBER (TPIN)	1034848 1044311			Copper concentrates					
LICEN	CENO/TYPE									
							•			
			Per Company			Per Government		Govt Agency		Final
Тах	Tax name	Original	Adjust	Final	Original	Adjust	Final	• •		Diff.
Tax	Tax name	1 Or CO	2 Adj CO	3 Final CO	4 Or Gov	5 Adj Gov	6 Final Gov	7 Govt Agency		8 Diff.
	MMERE - MoFT- CBSI									
1	Royalties			-			-			-
2	Mining License Fees			-			-			-
3	Prospecting Licence Fees			-	5,100.00		5,100.00	MMERE	-	5,100.00
4	Gold Dealers License Fees			-			-			-
5	Reconnaissance License Fees			-			-			-
6	Alluvial License Fees			-			-			-
7	Special Site License Fees			-			-			-
8	Road Access License Fees			-			-			-
9	Building Material License Fees			-			-			-
	MCIE - MoFT									-
10	Registration Fees			-			-			-
11	Residence permits Fees			-	4,500.00		4,500.00	MCIE	-	4,500.00
12	Work permits Fees			-	8,385.00		8,385.00	MCIE	-	8,385.00
	IRD - MoFT									-
13	Tax on Profit/Turnover Tax			-			-			-
14	Provisional Tax			-			-		50000000	-
15	Additional Profits Tax			-			-			-
16	Property Taxes			-			-			-
17	Pay- As-You-Earn (PAYE)			-	1,440,366.54		1,440,366.54	IRD	-	1,440,366.54
18	Withholdings Tax			-	36,654.86		36,654.86	IRD	-	36,654.86
19	Sales Tax			-			-			-
20	Goods Tax			-			-			-
21	Stamp Duties			-			-			-
	CED - MoFT									
22	Export Duties			-			-			-
23	Import Duties			-	26,911.00		26,911.00	CED	-	26,911.00
24	Goods Tax (CED)			-	59,532.37		59,532.37	CED	-	59,532.37
	National Provident Fund	-								
25	NPF			-	534,080.48		534,080.48	NPF	-	534,080.48
	Provincial Government	-								
26	Taxes, Fees and other payments made			-	150,000.00		150,000.00	Guadalcanal province	-	150,000.00
	Government Entities	-								
27	Other Taxes, Fees and others									
21	payments made to Government			-			-			-
	Total payments	-	-	-	2,265,530.25	-	2,265,530.25		-	2,265,530.25

TAXPAYER NAME	Solomon Sheet Steel Ltd	MINERAL EXTRACTED	PRODUCTION
TAXPAYER IDENTIFICATION NUMBER (TPIN)	1014556		
LICENCE NO/TYPE			

		Per Company				Govt Agency		Final		
Tax	Tax nam e	Original	Adjust	Final	Original	Adjust	Final	1		Diff.
Тах	Tax name	1 Or CO	2 Adj CO	3 Final CO	4 Or Gov	5 Adj Gov	6 Final Gov	7 Govt Agency		8 Diff.
	MMERE - MoFT- CBSI									
1	Royalties			-			-			-
2	Mining License Fees			-			-		0000000	-
3	Prospecting Licence Fees			-	42,910.00		42,910.00	MMERE	-	42,910.00
4	Gold Dealers License Fees			-			-			-
5	Reconnaissance License Fees			-			-			-
6	Alluvial License Fees			-			-			-
7	Special Site License Fees			-			-			-
8	Road Access License Fees			-			-			-
9	Building Material License Fees			-			-		0000000	-
	MCIE - MoFT									-
10	Registration Fees			-			-			-
11	Residence permits Fees	20,560.00		20,560.00		~~~~~~~~~~~~~~~~~~~~~~~~~~~~~~~~~~~~~~~	-			20,560.00
12	Work permits Fees		~~~~~~~~~~~~~~~~~~~~~~~~~~~~~~~~~~~~~~~	-			-		500000	-
	IRD - MoFT									-
13	Tax on Profit/Turnover Tax			-			-			-
14	Provisional Tax	4,021,861.00		4,021,861.00	4,021,861.00		4,021,861.00	IRD		-
15	Additional Profits Tax			-			-			-
16	Property Taxes			-			-			-
17	Pay- As-You-Earn (PAYE)	1,639,433.04		1,639,433.04	862,771.12		862,771.12	IRD		776,661.92
18	Withholdings Tax			-	600,000.00		600,000.00	IRD	-	600,000.00
19	Sales Tax	391,104.78		391,104.78	391,104.78		391,104.78	IRD		-
20	Goods Tax			-	7,385,511.72		7,385,511.72	IRD	-	7,385,511.72
21	Stamp Duties			-			-		0000000	-
	CED - MoFT									
22	Export Duties			-			-			-
23	Import Duties	10,599,294.48		10,599,294.48	2,884,713.50		2,884,713.50	CED		7,714,580.98
24	Goods Tax (CED)			-	511,149.44		511,149.44	CED	-	511,149.44
	National Provident Fund	-								
25	NPF	961,624.73		961,624.73	961,261.56		961,261.56	NPF		363.17
	Provincial Government	-								
26	Taxes, Fees and other payments made			-	150,000.00		150,000.00	Guadalcanal province	-	150,000.00
	Government Entities	-								
27	Other Taxes, Fees and others									
27	payments made to Government			-			-			-
	Total payments	17,633,878.03	-	17,633,878.03	17,811,283.12	-	17,811,283.12		-	177,405.09

TAXP	AYER NAME	S.I Cement Products Lin	nited		MINERAL EXTRACTED PRODUCTION		PRODUCTION			
TAXP	AYER IDENTIFICATION NUMBER (TPIN)	1014396								
LICEN	CE NO/TYPE									
			Per Company			Per Government		Govt Agency		Final
Tax	Tax name	Original	Adjust	Final	Original	Adjust	Final			Diff.
Тах	Tax name	1 Or CO	2 Adj CO	3 Final CO	4 Or Gov	5 Adj Gov	6 Final Gov	7 Govt Agency		8 Diff.
	MMERE - MoFT- CBSI									
1	Royalties			-			-			-
2	Mining License Fees			-			-			-
3	Prospecting Licence Fees			-			-			-
4	Gold Dealers License Fees			-			-			-
5	Reconnaissance License Fees			-			-			-
6	Alluvial License Fees			-			-			-
7	Special Site License Fees			-			-			-
8	Road Access License Fees			-			-			-
9	Building Material License Fees	2,500.00		2,500.00	2,500.00		2,500.00	MMERE		-
	MCIE- MoFT									-
10	Registration Fees	2,903.00		2,903.00			-			2,903.00
11	Residence permits Fees			-			-			-
12	Work permits Fees			-			-			-
	IRD - MoFT									-
13	Tax on Profit/Turnover Tax	17,666.20		17,666.20		17,666.20	17,666.20	IRD		-
14	Provisional Tax	166,841.30		166,841.30	166,841.30		166,841.30	IRD	~~~~~	-
15	Additional Profits Tax			-			-			-
16	Property Taxes			-			-			-
17	Pay- As-You-Earn (PAYE)	74,822.32		74,822.32	73,688.62		73,688.62	IRD		1,133.70
18	Withholdings Tax			-			-			-
19	Sales Tax			-			-			-
20	Goods Tax	2,342,832.97		2,342,832.97	2,310,553.09	32,279.88	2,342,832.97	IRD		-
21	Stamp Duties			-						-
	CED - MoFT									
22	Export Duties			-			-			-
23	Import Duties	106,596.00		106,596.00	1,465.00		1,465.00	CED		105,131.00
24	Goods Tax (CED)			-	2,734.23		2,734.23	CED	-	2,734.23
	National Provident Fund	-								
25	NPF	95,775.63		95,775.63	93,776.13		93,776.13	NPF		1,999.50
	Provincial Government	-								
26	Taxes, Fees and other payments made	3,333.00		3,333.00	150,000.00		150,000.00	Guadalcanal province	<u>-</u>	146,667.00
	Government Entities	-								
27	Other Taxes, Fees and others			-			-			-
	payments made to Government									
	Total payments	2,813,270.42	-	2,813,270.42	2,801,558.37	49,946.08	2,851,504.45	ļ	-	38,234.03

Annex 4 Persons contacted and involved in the assignment

Moore Stephens - Inde	pendent Reconciler
Tim Woodward	Partner
Ben Toorabally	Head of Office – Mission Director
Maher Ben Mbarek	Audit Senior
Elyes Kooli	Audit Senior
Ministry of Finance & T	reasury
Mckinnie Dentana	EITI National Coordinator
Simon James	Program Support Advisor
Rockson Orelly	Head of EITI Secretariat
Ministry of Mines, Ener	gy and Rural Electrification
Krista Tatapu	Principal Tenement Officer
Lilian Danitofea	Senior Tenement Officer (Exploration)
Inland Revenue Divisio	n - Ministry of Finance & Treasury
George Tapo	Deputy Commissioner
Ministry of Commerce,	Industry and Employment
James Apato	Under Secretary
Central Bank of Solome	on Islands
Raynick Aquilla	Chief Manager
Customs and Excise D	ivision
Peter Hughes	Deputy Comptroller
Axiom Company Ltd	
Francis Waleanisia	General Manager
Bluewater Metals (Solo	mon Islands) Ltd
Baoro Koraua	National Agent