1 EXECUTIVE SUMMARY









COORDINATING MINISTRY FOR ECONOMIC AFFAIRS OF REPUBLIC OF INDONESIA

EITI INDONESIA REPORT 2015 EXECUTIVE SUMMARY

VOLUME ONE













EXECUTIVE SUMMARY

The Indonesia EITI Report 2015 is developed to demonstrate Indonesia's commitment to Extractive Industries Transparency Initiative (EITI) program as well as to the principles of transparency and accountability in Indonesian extractive industry.

This report intends to encourage the participation of the Indonesian extractive industry stakeholders in providing better understanding to the Indonesian society of how the Government of Indonesia (GOI) manage the natural resources specifically in this context; oil, gas, mineral and coal, that the society has entrusted by law to the GOI.

EITI Indonesia Report 2015 consists off our volumes:

The first volume, contains executive summary encapsulating the overall content of the EITI Indonesia Report 2015.

The second volume, contains contextual information from extractive industry sector in Indonesia. The contextual information provides a comprehensive illustration on the sector's legal framework as well as governance mechanism, types of contract/ license, current licensing process, payments of companies to central and local government. and share mechanism between central and local government. This volume also explains the participation of State-Owned Enterprises (SOEs) in Indonesian extractive industry. The contextual information comply with the latest reporting standard issued by EITI International in order to provide better clarity to report readers when perusing the reconciliation content provided in the third volume of this report.

The third volume, contains the reconciliation report in which we reconcile total payment by companies in the upstream sector of oil and gas, mineral and coal (mining) and the total annual revenue received by GOI and SOEs. The revenue and payment include fiscal revenues and non-fiscal revenues. The

reconciliation report also covers the findings of discrepancy between total revenue of government and total payment from the extractive companies to government. The report also includes recommendations to prevent future discrepancies.

The fourth volume, contains the appendices from reconciliation process that verify and support the total and individual amount stated in reconciliation report. In the appendices, the reconciliation result is presented in detail by two main sectors, which are oil and gas sector and mineral and coal mining sector.

The Multi Stakeholder (MSG) or the EITI Indonesia Implementing Team and EITI Indonesia Secretariat has facilitated the production of this report by appointing Public Accountant's Office Heliantono dan Rekanas Independent Administrator (IA) to conduct study and to compose contextual report and to compile reconciliation report. EITI Indonesia Report 2015 can be accessed on EITI Indonesia web page:

Bahasa --> http://eiti.ekon.go.id/laporan-eitiindonesia-2015

English --> http://eiti.ekon.go.id/en/laporaneiti-indonesia-2015

The EITI Indonesia Report 2015 is Indonesia EITI's fifth report. It briefly explains EITI project background, benefits of implementating EITI for government, companies in extractive industries and organizations in the society. The report also elaborates the EITI reporting process in compliance with EITI International Standard. In short, the report comprises the following sections:

FIRST PART, EXECUTIVE SUMMARY ON CONTEXTUAL INFORMATION:

The discussion topics in this Contextual Report are written based on the EITI standard 2016 and inputs from the Implementation Team. The discussion includes the governance, licenses and contracts, the

extractive industry contribution, the role of state owned enterprises, corporate social responsibility and the management of state revenues derived from extractive industry.

In terms of compliance with the EITI standard 2016, this year there are at least two significant breakthroughs regarding the transparency of the extractive industry of the Government of Indonesia. First, the availability of cadastral information for oil and gas sector and mineral and coal accessible at http://geoportal.esdm.go.id. Second, the preparation of the Presidential Regulation plan on Beneficial Ownership which is led by the Financial Transaction Reports and Analysis Center (PPATK) together with other related ministries.

Contextual report 2015 is presented in 8 (eight) sections that can be an important reference for the public to understand the extractive industry in Indonesia.

First section of this report explain the definition of the extractive industry. Extractive industry is all activities that take natural resources directly from the earth in the form of mineral, coal, oil and gas. As a country with abundant natural resources, extractive industry becomes one of the main industries in Indonesia. Hence, the governance of extractive industry is worthy of attention. One of the efforts made by Indonesian government to manage extractive industry well is an EITI Standard implementation. EITI, which stands for the Extractive Industries Transparency Initiative is a global standard covering provision that enhances transparency and accountability of resources management by requiring oil, gas and mining companies to disclose theirs payment to the government, and the government to disclose its revenue from the companies. The implementation of the EITI standard in Indonesia is expected to benefit the government, companies and the society.

The legal basis of EITI implementation in Indonesia is Presidential Regulation Number 26 Year 2010. The regulation orders the establishment of Transparency Team that consist of Steering Team and Implementation Team. The team is tasked with the carrying out of transparency of national and local extractive industry revenues by collecting revenue data related to extractive industry from both government and companies, conducting the reconciliation and publishing the data to the public.

Second section of contextual report discusses about the governance of the extractive industry related to legal provision of the extractive industry, permit system through licenses and contracts and changes as well as improvements of the governance of the extractive industry that are underway at the time of writing of this report. This section assists the society to understand the regulation and management system of the extractive industry in Indonesia.

The governance of the extractive industry in Indonesia is guided by the 1945 Constitution of the Republic Indonesia Article 33 paragraph 3: "Land and water and the natural riches contained therein shall be controlled by the State

and shall be made use of for the people", which in its development has been applied in the Law which has undergone several amendments. Currently, the applicable law in the extractive industry is Law No. 22/2001 regarding Oil and Gas and Law No. 4/2009 regarding Mineral and Coal Mining. This section exhibits list of regulations as well as the hierarchy of fiscal policy and law applicable in the extractive industry.

The discussion about the governance includes the discussion about related regulations, such as Forestry Law, national energy policy, contract transparency and Beneficial Ownership transparency.

This section also discusses the current government efforts in improving the governance of the extractive industry. The Government has applied an Indonesia National Single Window Program (PTSP) to simplify the licensing process, including the license related to the extractive industry. In mineral and coal mining sector, the Government has established policies to accelerate full implementation of the Law No 4/2009 and the Law No. 23/2014 in order to improve the governance of mineral and coal mining in Indonesia. Several actions taken by the Government among others are reconciliation of National IUP since 2011 and the establishment of coordination & supervision conducted by KPK in mineral and coal mining sector since 2014.

Current issues and challenges related to the governance of the extractive industry are also discussed in this section. They are the declining of exploration activities in oil and gas sector as well as mineral and coal sector, issues related to regulations of the gross split scheme, current status of the revision of Oil and Gas Law and Mineral and Coal Law, debates and the development of regulations related to the value added enhancing of minerals, the implementation of divestment regulation, the conversion of contracts to license regime and the accuracy of non-tax state revenue payment and reporting. These topics are prepared based on the guidance of the Implementation Team and Scope of EITI Report 2015 of Indonesia.

Third section of contextual report discusses about the process of licenses and contracts of oil and gas in Indonesia, including types of license/contract and tenders in 2015. In Indonesia's oil and gas mining, there are three types of contracts: (1) Production Sharing Contract (PSC); (2) Joint Operation Body (JOB); and (3) Production Sharing Contract with Gross Split Scheme. The process of determination and auction procedures of the working area (Wilayah Kerja/WK) in oil and gas mining is described in this section along with the information of WK's offering in 2015 and the discussion about compulsary offering of 10% Participating Interest (PI) to Local Owned Enterprises and local companies. The current issue that has also become a challenge for the Government of Indonesia (Ministry of Energy and Mineral Resources) related to licensing and contract in oil and gas mining is a transition period of oil and gas blocks concerning contract extensions/ cooperation agreements which will expire in 2024 and have not been extended and its relation to the achievement of national targets of oil and gas production.



The next discussion covered by this section is about the license issues in mineral and coal mining sector. Based on the Law No. 4/2009 on Mineral and Coal Mining and the Law No. 23/2014 on Local Government, the concession mechanism is the granting of licenses through Mining Business License (IUP) with the permit granting authority owned by the Minister of EMR and the Governor (Head of Provincial Region). However, contracts / agreements (KK or PKP2B) which have been issued before the stipulation of the Law No. 4/2009 remains in effect until the contract / agreement expires.

One of the mandates of the Mineral and Coal Law of 2009 is that the Government is obliged to determine the allocation of Mining Areas (WP) that is the basis of the determination of Mining Business Area (WUP) / People's Mining Area (WPR) / Country Reserves Area (WPN). The determination of WUP / WPR / WPN becomes the basis for granting licenses (Mining Business License Area (WIUP) / People's Mining License (IPR) / Special Mining Business License Area (WIUPK)) through the auction mechanism. The process of determination up to the auction of WIUP is also described in this section. There is no IUP auction in 2015 because the government is still in the process of reforming the national IUP since the enactment of the Mineral and Coal Law of 2009. Directorate General of Mineral and Coal issues Circular Letter No. 08.E / 30 / DJB / 2012 concerning moratorium on issuance of IUP by Local Government and still valid until now.

Fourth section of the contextual report discusses the overview of extractive industry and the contribution of extractive industry to the Indonesian economy. The discussions include the ranking of reserves and production of Indonesia's extractive industry at the global level, production data and value, concentration areas of production, development projects in the upstream oil and gas sector, description of mineral and coal mining exploration activities, and extractive industry contribution to economic growth (GDP) in Indonesia, state revenue, total exports and employment.

The contribution of the extractive industry to total GDP by 2015 is 8% of the total national GDP. Although the contribution at the national level is below 10%, the mining sector has a relatively large contribution in some provinces, for example in East Kalimantan in which mining sector accounts for 45% of total GDP. In addition, mining sector in Papua Province and Riau Province accounts for 32% and 30% of total GDP of the respective province.

The extractive industry contribution is significant to state revenues and exports. Extractive industry accounted for 15% of total state revenues. In the period of 2012-2014 the contribution of state revenues from the extractive industry is quite high at around 30% of the total state revenues. However, due to the declining of oil price, from about US \$ 100 / barrel to only US \$ 50 / barrel, industry revenues declined by around 50% in 2015 (2012: 30%, 2015: 15%).

There is a decrease in the contribution of mining export value by about 4%, from 28% in 2014 to 24% of the value

of national exports in 2015. The decrease is due to the decline of natural gas exports since the government prioritizes the use of natural gas for national consumption. The decline in oil price does not significantly affect the value of national exports because oil production is largely consumed domestically. The contribution of manpower in the mining and quarrying sector accounts for about 1.3 million workers (or 1.15% of total workforce) by 2015.

Fifth section of this report discusses 4 (four) State-Owned Enterprises (SOEs) engaged in the extractive industry, namely PT Pertamina, PT Aneka Tambang, PT Bukit Asam and PT Timah. All SOEs are in the form of Persero and three SOEs, namely PT Aneka Tambang, PT Bukit Asam and PT Timah have been listed on the Indonesia Stock Exchange (IDX). The Government of Republic of Indonesia holds 65% of common stock and Dwiwarna share with veto rights in three state-owned enterprises of mineral and coal as well as 100% of PT Pertamina shares. The role of the Government in the management of those SOEs is represented by the Ministry of SOEs, Ministry of Finance and Ministry of Energy and Mineral Resources, each of which has authority in terms of operational / managerial, capital and formulation, determination and implementation of policies in the field of energy and mineral resources.

In connection with the financial relationship between SOEs and the central government, in 2015 the Government increases the amount of paid-up capital to PT Aneka Tambang (Persero) Tbk by Rp 3.5 trillion. The additional capital from the Government is used to construct the Haltim Feronikel Plant. In 2015, three state-owned enterprises engaged in the extractive industry contributed to the Rp 6.86 trillion dividend received by the Government of the Republic of Indonesia. PT Aneka Tambang (Persero) Tbk does not pay dividends because of its financial condition.

As mandated in the Law No. 19/2003, the establishment of SOEs is not only intended to seek profit but also to organize the public benefit and also to provide guidance and assistance to small entrepreneurs, cooperative and community groups. Therefore, similar with other state-owned enterprises, the four SOEs in the extractive industries also have an obligation to implement the Partnership and Community Development Program (PKBL) and conduct public services. One form of public service is the fuel (BBM) subsidy by PT Pertamina (Persero). PT Pertamina receives a mandate from the Government to distribute subsidized fuel. Based on the EITI 2015 reporting form, Pertamina has disbursed a 3 kg LPG and BBM subsidy equivalent to 47,555 billion Rupiah.

The government plans to form a holding company of SOEs for efficiency and synergy and increase the assets of SOEs. In relation to the extractive industry, the Government will establish a holding of oil and gas and mining companies. Holding of oil and gas SOEs is a combination of PT Pertamina (Persero) and PT Perusahaan Gas Negara. Meanwhile, the holding of mining SOEs will consist of PT Inalum (Persero), PT Aneka Tambang (Persero) Tbk, PT Timah (Persero) Tbk and PT Bukit Asam (Persero) Tbk.

Sixth section of the contextual report discusses environmental responsibility and corporate social responsibility for extractive industry companies in Indonesia. Furthermore, this section also mentioned about the people's mining and illegal mining / mining without permission (PETI). Companies engaged in the extractive industry have environmental responsibility and social responsibility as set out in various regulations. The Company is obliged to provide the amount of funds used as collateral for environmental restoration / reclamation costs called the Abandonment Fund and Site Restoration (ASR) for oil and gas companies, and Reclamation and Post-Mining Guarantee Reserves for mineral and coal companies.

Until 2015, the ASR funds collected in the accounts of a number of state banks amounted to US \$ 775 million (with an average increase rate of 35% since 2011). Based on the Supreme Audit Board (BPK) audit in the first semester of 2017, it is known that SKK Migas has not recorded the receivable of ASR from 8 PSC Contractors totaling Rp72.3 billion. SKK Migas requested the 8 PSC Contractors to settle the ASR reserve bill and was paid Rp48.3 billion. SKK Migas has authority over the management of such ASR funds, such as billing authority and approval for the disbursement and use of such funds. Until now there is no information that can be accessed by the public about the total amount of national reclamation and post-mining funds paid by mineral and coal companies. To improve transparency, reclamation and post-mining guarantee reserves data filling is included in the reporting form of 2015, in which the amount of reclamation and post-mining guarantees of companies included in the reconciliation scope can be seen in the EITI Reconciliation Report 2015.

In relation to corporate social responsibility (CSR), any company incorporated as a limited liability company is required to hold a CSR program (based on Limited Liability Company Law). However, the amount of CSR is not regulated. As for SOEs, it is mandatory to organize Partnership and Community Development Program (PKBL) with a maximum amount of 4% of profit after previous yearly tax.

Furthermore, this section discusses the people's mining license. The definition of Artisanal and Small-Scale Mining (ASM) is largely a mining activity carried out individually, in groups, by families or cooperatives in a traditional and minimal or non-technological manner. The Law No. 4/2009 on mineral and coal mining does not recognize ASM but regulates the People's Mining to accommodate the legality of traditional mining undertaken by the people. This section also briefly discusses the unauthorized mining.

Seventh section of the contextual report discusses state revenue management in the extractive industry beginning with the planning, budgeting and audit process. This section provides information on methods of allocating revenue from the extractive industry to local government. All non-tax state revenues from the extractive industry are received in cash, unless some revenues from the upstream oil and gas sector related to production sharing contracts.

Such revenues received by the Government of Indonesia in the form of in-kind. They are the government's oil and gas lifting and DMO (minus DMO costs) related to production sharing contract. The management of in-kind revenues from the upstream oil and gas is under the authority of SKK Migas. Tax revenues from the extractive sector are entirely in cash. Since 2015, tax revenue from the oil and gas sector can be paid in in-kind. However, there has been no realization to date. The state revenues from the extractive industry are deposited in the state treasury and recorded in the Central Government Financial Statement (LKPP).

This section also discusses the planning and budgeting process along with the audit implementation process and the allocation mechanism of state revenue between the central government and the local government. The public may access financial notes, LKPP and LKPP audit results by the Supreme Audit Board (BPK) on the Ministry of Finance and BPK web pages. For an overview of the extractive industry in the future, the public can access the EMR Ministry Strategic Plan for 2015-2019 on the Ministry of Energy and Mineral Resources web page.

The allocation of state revenues from extractive industry between the central and the local government is regulated in revenue sharing funds (DBH) in accordance with the Law No. 33/2004 on Financial Proportionality. The local government share of petroleum and natural gas revenue is 15% and 30%, respectively. From the oil and gas sharing scheme, the Local Government receives an earmarked of 0.5% for primary education. In addition, there are also DBH sharing schemes for the special autonomous regions of Aceh Province, West Papua Province and Papua Province which get an additional 55% for petroleum revenues and an additional 40% for natural gas revenues. Papua and West Papua Provinces are required to allocate such revenues for education sector of at least 30% and for health and nutrition improvement of at least 15%, while the Aceh Province is required to allocate at least 30% for education. The Local Government obtains 20% of revenues from the general mining. Realization and budget allocation of DBH can be seen in appendix of LKPP or the Directorate General of Fiscal Balance web page. This section exhibits 10 major recipient areas of DBH from oil and gas as well as mineral and coal.

Payments from extractive industry companies to local governments are also discussed in this section, especially about the types and tariffs of payments. Several associations, including the Indonesia Mining Association (IMA) and the Indonesian Mining Services Association (Aspindo) have filed a judicial review to the Constitutional Court for the imposition of motor vehicle tax (PKB) and tax on change of motor vehicle ownership (BBNKB) for heavy equipment commonly used by mining companies. The Constitutional Court decided that heavy equipment used in mining activities is not an object of PKB and BBNKB because it is not a motor vehicle.

Eighth section is a recommendation section. The Implementation Team requires the EITI Report to



include recommendations to improve transparency and governance levels in the extractive industry. In this report, there are two recommendations:

- There is an agreement on adequate technical procedures that clearly illustrates how local governments can access data to be able to project the amount of revenue sharing funds for oil and gas.
- EITI Secretariat to send a letter to the PPID ESDM to open PKP2B and KK contracts in the upstream mineral and coal sector.

SECOND PART, EXECUTIVE SUMMARY ON RECONCILIATION:

The Extractive Industries Transparency Initiative (EITI) is a global standard for improving transparency in the extractive industry sector (oil, gas, mineral and coal sectors). This standard aims to create conditions that are transparent and accountable as a manifestation of good governance practices.

The two components of EITI implementation are transparency and accountability. Transparency is to disclose payments from oil and gas and mining companies to the government, and the government discloses its receipt. The number is reconciled by the Independent Administrator and published in the Transparency Report annually along with other contextual information about the extractive industry sector, while accountability is the formation of multi-stakeholder groups with representatives of government, corporations and civil society to oversee the process and communicate the findings of the EITI Report, and encourage EITI integration into broader transparency efforts in EITI implementing countries. The EITI standard serves as a tool to improve the management of the oil, gas and mining sectors in the countries that implement them.

Proportion of State Revenue

The state revenue that is focused in this report is revenue derived from the extractive industry, especially from the oil and gas sectors and the minerals and coal sectors.

State Revenue 2014 and 2015 from Oil and Gas Sector

	2014	2015
Type of Revenue	(in Trillion Rupiah)	(in Trillion Rupiah)
TAX REVENUE		
Oil and Gas Income Tax	87	49
Oil and Gas Land & Building Tax	20	25
NON-TAX REVENUE		
Oil Revenue	139	47
Gas Revenue	77	30
Revenue from Upstream Activities	16	8
TOTAL OIL AND GAS REVENUES	341	161
TOTAL STATE REVENUES	1,550	1,508
Revenue Ratio	22%	10%

Source:LKPP 2015

In Central Government Financial Report (LKPP) 2015, state revenues from oil and gas and mineral and coal sectors contributed Rp224.24 trillion or 15% of total state revenues, consisting of oil and gas revenues of Rp161.76 trillion (11%) and revenues from mineral and coal sector amounting

to Rp62.48 trillion (4%). The revenue decreased from the previous year, which contributed 27% of total state revenues, consisting of oil and gas revenues of Rp341.25 trillion (22%) and revenues from mineral and coal sector amounting to Rp69.97 trillion (5%).

State Revenue 2014 and 2015 from Mineral and Coal Sector

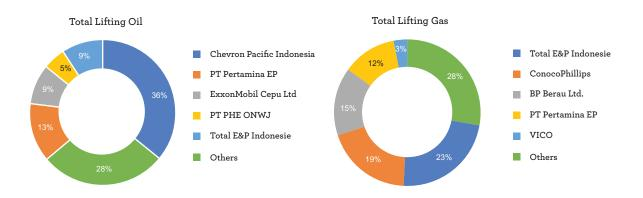
Type of Revenue	2014	2015
Type of Revenue	(in Trillion Rupiah)	(n Trillion Rupiah)
TAX REVENUE		
Mining Income Tax	34	32
Other Tax	-	-
NON-TAX REVENUE		
Royalty	18	16
Land Rent	-	-
Sales Revenue Share	16	11
TOTAL MINING REVENUES	69	62
TOTAL STATE REVENUES	1,550	1,508
Revenue Ratio	4%	4%

(*) Consist from Corporate Income Tax of coal and lignite mining, metal ore mining, mining and other excavation along with mining-services.

Source: LKPP 2015

In the oil and gas sector, the largest revenue in 2015 is derived from the oil lifting and natural gas lifting generated by Chevron Pacific Indonesia with 36% lifting share of oil and Total E & P Indonesia with 23% lifting share of gas.

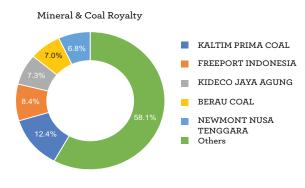
Oil and Gas Companies Contributing the Largest Liftings in 2015





In the mineral and coal sector, 5 companies became the largest royalties contributor with contributions of 42% of total royalty payments during 2015, as shown in the figure below.

Mineral and Coal Companies Contributing the Largest Royalties in 2015



Source: EITI Data 2015

Component of Reconciliated State Revenue

The component of reconciliated state revenue according to TOR and Scoping study of the EITI Report 2015:

- Corporate income tax (including income tax article 26 on dividend (oil and gas sector)
- Government lifting and DMO received in kind (oil and gas sector)
- Signature Bonus and Production Bonus (oil and gas sector)
- Royalty, Sales Revenue Share (PHT), Land Rent and Dividend paid in cash (mineral and coal sector)
- SOE transportation services received by SOE (mineral and coal sector)

In accordance with the Indonesian EITI Scoping Study 2015, the materiality of reconciliated state revenue is above 1% of the total state revenue of each extractive industry sector approved by the Implementing Team, and for the search for reconciliation differences, the limit is 5%, so that if there is a difference of 5% then it will be analyzed and explained.

The results of reconciliation between the government and companies engaged in the extractive sector show the ending difference at a range of 0.00% to 55.06% after reconciliation.

In the oil and gas sector, the biggest difference is in the state revenue component of Oil and Gas Income in the form of Over / (Under) Oil Lifting of US \$ 29,494 thousand or 55.06% of total Over / (Under) Oil Lifting reconciliated caused by dispute related to different interpretation of contract in calculating the production share. However, since the amount of Over / (Under) Oil Lifting covers only 0.87% of the total ReconciliatedOil Revenues (Government Lifting and Over/(Under) Lifting), the final difference does not have a significant impact on the outcome of the reconciliation of state revenues from oil and gas sector as a whole. Another difference is in the income tax of oil and gas of Cooperation Contract Contractor (KKKS) Operator amounting to US \$ 58,794 thousand or 2.48% of the total reconciliated income taxof oil and gas of KKKS operator. The difference cannot be analyzed because until the specified deadline the reporting entity does not provide confirmation or explanation of the difference.

The overall reconciliation results of oil and gas sector can be seen in the following tables:

Reconciliation between KKKS and SKK Migas

Reconciliation between KKKS and SKK Migas in 2015

In Thousand USD

	P	re-Reconciliatio	n	Post-Reconciliation			
State Revenues	KKKS	SKK Migas	Initial Difference	KKKS	SKK Migas	Unreconciled Difference	%
	(1)	(2)	(3) = (2)-(1)	(4)	(5)	(6) = (5)-(4)	(7)=(6):(5)
Total Lifting –Oil	13,839,986	13,743,781	(96,205)	13,743,782	13,743,781	-	0.00%
Total Lifting - Gas	17,014,741	17,014,742	1	17,014,741	17,014,742	1	0.00%
Domestic Market Obligation Fee	443,280	428,191	(15,089)	439,590	428,191	(11,399)	-2.66%
Over/(Under) Lifting -Oil	20,248	(97,085)	(117,333)	(24,075)	(53,569)	(29,494)	55.06%
Over/(Under) Lifting - Gas	(205,438)	(171,407)	34,031	(168,335)	(168,335)	-	0.00%
Total	31,112,817	30,918,222	(194,595)	31,005,703	30,964,810	(40,892)	-0.13%

General causes of post-reconciliation differences shown in Table above:

Explanation	Number of Companies	Thousand USD
Differences due to MUDI condensate correction for the period 2004 - 2008	1	(2,043)
The difference arise because there was a dispute of contract interpretation in calculating profit sharing between KKKS and SKK Migas (until the date of reporting, this dispute is still in the process of completion)	1	(38,851)
TOTAL	2	(40,892)

Reconciliation between KKKS and SKK Migas in 2015 (Volume)

	Pi	Pre-Reconciliation			Post-Reconciliation			
State Revenues	кккѕ	SKK Migas	Perbedaan Awal	KKKS	SKK Migas	Unreconciled Difference	%	
	(1)	(2)	(3) = (2)-(1)	(4)	(5)	(6) = (5)-(4)	(7)=(6):(5)	
Government Lifting - Minyak (Barel)	114,166,053	114,584,935	418,882	114,584,927	114,584,928	1	0.00%	
Government Lifting - Gas (MSCF)	587,042,987	523,099,852	(63,943,136)	506,699,434	506,699,436	2	0.00%	
Domestic Market Obligation (Barel)	21,099,864	20,009,110	(1,090,754)	20,280,963	20,896,667	615,704	2.95%	

Source:EITI Data 2015

General causes of post-reconciliation differences shown in Table above:

Explanation	Number of Companies	Value
Differences due to MUDI condensate correction for the period 2004 - 2008	1	(28,642)
The difference arise because there was a dispute of contract interpretation in calculating profit sharing between KKKS and SKK Migas (until the date of reporting, this dispute is still in the process of completion)	1	644,345
Rounding		4
TOTAL	2	615,707



RECONCILIATION BETWEEN KKKS AND DIRECTORATE GENERAL OF OIL AND GAS (DG OIL AND GAS)

Reconciliation between KKKS and DG Oil & Gas in 2015

	I	Pre-Reconciliation		Post-Reconciliation			
State Revenues	KKKS	DG Oil & Gas	Initial Difference	KKKS	DG Oil & Gas	Unreconciled Difference	%
	(1)	(2)	(3) = (2)-(1)	(4)	(5)	(6) = (5)-(4)	(7)=(6):(5)
Total Lifting - Minyak (Barel)	284,415,367	285,066,009	650,642	285,163,627	284,906,518	(257,109)	-0.09%
Total Lifting - Gas (MSCF)	1,954,550,548	-	(1,954,550,548)	2,368,467,026	2,368,467,032	6	0%
Signature Bonus Renewal Contract (USD'000)	-	-	-	-	-	-	-
Production Bonus (USD'000)	8,750	8,750	-	8,750	8,750	-	0%

Source: EITI Data 2015

General causes of post-reconciliation differences shown in Table above:

Explanation	Jumlah Perusahaan	Nilai	Satuan
Tengah Block's value included in TEPI and INPEX Mahakam. The 197 BBLS is a free water claim September 2014 which is corrected in Ao 2016 Report, while the data in SKK Migas (FQR) has been corrected in 2015.	2	395	BBLS
The difference is caused by the FQR registering 10% Suban portion (-3,981 BBLS), 80% Sukowati (-1,257 BBLS) and 50% Wakamuk (-2,729 BBLS) while Ao Report is recorded based on actual lifting.	1	7,966	BBLS
The difference is due to FQR registering 50% Sukowati portion, while A0 Report is recorded based on actual lifting.	2	(1,256)	BBLS
The difference is caused by the correction in AO 2015 Report over the 2014 Lifting of 20,985 BBLS and the correction over the 2015 Lifting of 5,174 BBLS, which will be recorded in the year of 2016	1	(15,811)	BBLS
The DG Oil & Gas value are the total lifting from Ao Report October – December which is recorded as PHE NSB while in the Ao Report January – September is recorded as EMOI. The difference of 236,515 BBLS is a correction of lifting in 2014 and will be corrected on the lifting of 2015 as 5,174 BBLS in 2016 Ao Report.	1	(241,689)	BBLS
Ao Report recorded as per actual lifting while FQR recorded in accordance with portion 50%: 50%	2	(1)	BBLS
The difference arise because the DG Oil & Gas does not record the Lifting Oil of Grissik Mix (Gelam Unitization) of 4,745 BBLS and because FQR records Lifting Oil JM Condensate of 1,452 BBLS as per 50% JOB portion, while AO Report is recorded based on actual lifting.	2	(9,490)	BBLS
The difference is due to the FQR registering as per 50% Wakamuk portion, while A0 Report is recorded based on actual lifting.	1	(2,729)	BBLS
The difference arise because FQR recorded in accordance with the unitization agreement on Field Suban (3,891 BBLS) and Gelam Field (9,491 BBLS), while Ao Report is recorded based on actual lifting.	1	5,510	BBLS
Rounding		2	
TOTAL	13	(257,103)	

RECONCILIATION BETWEEN KKKS AND DIRECTORATE GENERAL OF BUDGET (DG BUDGET) AND DIRECTORATE GENERAL OF TAX (DGTAX)

Reconciliation between KKKS and DG Budget & DG Tax in 2015

in Thousand USD

	Pre-Reconciliation			Ро			
State Revenues	KKKS	DG Budget& DG Tax	Initial Difference	KKKS	DG Budget & DG Tax	Unreconciled Difference	%
	(1)	(2)	(3) = (2)-(1)	(4)	(5)	(6) = (5)-(4)	(7)=(6):(5)
Corp. Income & DividendTax – Operator	2,433,608	2,368,328	(65,280)	2,433,277	2,374,484	(58,793)	-2.48%
Corp, Income & DividendTax – Partner	1,157,288	1,148,211	(9,077)	1,157,681	1,148,211	(9,470)	-0.82%
Jumlah	3,590,895	3,516,539	(74,357)	3,590,958	3,522,695	(68,263)	-1.94%

Source: EITI Data 2015

General causes of post-reconciliation differences shown in Table above:

Explanation	Number of Companies	Thousand USD
Until the specified deadline, the reporting entities do not provide confirmation or explanation of the difference	51	(139,637)
The reporting template fulfillment is using accrual basis	6	71,373
Rounding		1
TOTAL	57	(68,263)

The reconciliated oil and gas income tax in the table above exclude data from companies that do not complete the Authorization Sheet to disclose tax data (LO). They are 10 companies of KKKS Partners as listed in the table below. Based on data reported by the reporting companies, the

total income tax paid by companies that do not complete the LO (excluding non-reporting companies) amounted to US\$69,557 thousand or 1.94% of the total Income Tax reported by the companies, so it has no significant impact.



List of Companies that do not submit LO $\ensuremath{\mathsf{Tax}}$

No.	Companies that do not submit Authorization Letter of Tax (LO)	Corp. Income Tax (thousand USD)
1	Opicoil Houston Inc.	19,530
2	Virginia International Co. LLC.	16,309
3	Universe Gas & Oil Company Inc.	4,295
4	Opicoil Energy	-
5	Japan CBM Ltd.	-
6	Merangin B.V.	-
7	Kufpec Indonesia (ONWJ) BV	4,991
8	Ampolex (Cepu) PTE. Ltd.	20,409
9	Talisman (Ogan Komering) Ltd.	1,680
10	Kufpec Indonesia (SES) B.V.	2,344
	Oil and Gas Corp. Income Tax which do not itted the LO	69,557
Total	Corporate Income Tax	3,590,958
Perce	entage	1.94%

Source: EITI Data 2015

State Revenue Managed by SKK Migas and Received by DG Budget

Reconciliation between SKK Migas and DG Budget in 2015

In Thousand USD

	Pı	Pre-Reconciliation		Post-Reconciliation				
State Revenues	SKK Migas	DG Budget	Initial Difference	SKK Migas	DG Budget	Unreconciled Difference	%	
	(1)	(2)	(3) = (2)-(1)	(4)	(5)	(6) = (5)-(4)	(7)=(6):(5)	
Government Lifti	ng – Oil							
· Export	247,101	5 100 055	(0,10,000)	247,101	5 500,050			
· Domestic	5,293,429	5,193,857	5,193,857	(346,673)	5,280,652	5,527,753	_	0%
Government Lifti	Government Lifting – Gas							
· Export	1,403,817	0.11 / 001	(00 5 (0)	1,403,817	0.100.000	3,196,090 -	00/	
· Domestic	1,793,762	3,114,031	(83,548)	1,792,273	3,196,090		0%	
Total	8,738,109	8,307,888	(430,221)	8,723,843	8,723,843	-	0%	

For the mineral and coal sector, the difference in the state revenue from Income Tax Article 25/29 (Corporate Income Tax) amounts to Rp225,711 million or 1.39% of total reconciliated Corporate Income Tax. The difference cannot be analyzed because the reporting entity does not provide confirmation of the difference up to the given deadline. The difference in non-tax state revenue (PNBP) amounted to Rp78,299 million or 0.3% of total reconciliated PNBP. The biggest contributor to the difference of non-tax

revenue is PHT with a difference of Rp57,771 million. The difference cannot be analyzed because the reporting entity does not provide confirmation of the difference up to the given deadline.

The overall reconciliation results of mineral and coal sector can be seen in the following tables:

Reconciliation between Mining Companies and Directorate General of Mineral and Coal (DG Mineral and Coal)

Reconciliation between Mining Companies and DG Mineral & Coal in 2015

In Million Rupiah and Thousand USD

	Pı	Pre-Reconciliation			Post-Reconciliation			
State Revenues	Mining Company	DG Mineral & Coal	Initial Difference	Mining Company	DG Mineral & Coal	Unreconciled Difference	%	
	(1)	(2)	(3)=(2)-(1)	(4)	(5)	(6)=(5)-(4)	(7)=(6):(5)	
1. Reported in USD								
Royalty	835,743	829,288	(6,455)	866,990	866,582	(408)	-0.05%	
PHT	723,896	741,884	17,988	758,995	761,208	2,213	0.29%	
Land Rent	6,790	14,847	8,057	7,651	7,668	17	0.22%	
Total in USD	1,566,429	1,586,019	19,590	1,633,636	1,635,458	1,822	0.11%	
2. Reported in IDR								
Royalty	2,156,350	13,482,142	11,325,792	2,249,311	2,246,140	(3,171)	-0.14%	
PHT	1,614,814	11,850,821	10,236,007	1,707,873	1,765,644	57,771	3.27%	
Land Rent	23,876	209,806	185,930	21,004	20,282	(722)	-3.56%	
Total in IDR	3,795,040	25,542,769	21,747,729	3,978,188	4,032,066	53,878	1.34%	
IDR Equivalent	24,772,657	46,782,735	22,010,078	25,855,841	25,934,119	78,278	0.30%	

Exchange rate: Rp 13,392 (rate used in LKPP 2015)

General causes of post-reconciliation differences shown in Table above:

ROYALTY

No	Explanation	Number of Companies	Thousand USD	Million IDR
a	Until the specified deadline, the reporting entities do not provide confirmation or explanation of the difference	16	(405)	172
Ъ	Timing difference (The company deposits at the end of the year while DG Mineral & Coal records at the beginning of the following year	5	323	(472)
С	The allocation of Royalty, PHT and Land Rent in Mining Company is different fromthe Company Report	5	(326)	2.871
	TOTAL		(408)	(3.171)



SALES REVENUE SHARE (PHT)

No	Explanation	Number of Companies	Thousand USD	Million IDR
a	Until the specified deadline, the reporting entities do not provide confirmation or explanation of the difference	4	1,336	61,359
Ь	Timing difference(The company deposits at the end of the year while DG Mineral & Coal records at the beginning of the following year	5	672	-
С	The allocation of Royalty, PHT and Land Rent in Mining Company is different from the Company Report	1	224	(3,588)
d	Less recorded by The Company and/or DG Mineral & Coal's bookkeeping	1	(18)	-
	TOTAL		2,213	57,771

LAND RENT

No	Explanation	Number of Companies	Thousand USD	Million IDR
а	Until the specified deadline, the reporting entities do not provide confirmation or explanation of the difference	1	-	(77)
Ь	The allocation of Royalty, PHT and Land Rent in Mining Company is different from the Company Report	1	17	-
С	Less recorded by The Company and/or DG Mineral & Coal's bookkeeping	2	-	(645)
	TOTAL		17	(722)

Reconciliation between Mineral and Coal Companies and Directorate General of Tax (DG Tax)

Reconciliation between Mining Companies and DG Tax in 2015

in Million Rupiah and Thousand USD

	Pre-Reconciliation			Po			
State Revenues	Mining Company	DG Tax	Initial Difference	Mining Company	DG Tax	Unreconciled Difference	%
	(1)	(2)	(3)=(2)-(1)	(4)	(5)	(6)=(5)-(4)	(7)=(6):(5)
1. Reported in USD							
Corp. Income Tax	974,337	712,478	(261,859)	1,022,303	1,024,138	1,835	0.18%
Total in USD	974,337	712,478	(261,859)	1,022,303	1,024,138	1,835	0.18%
2. Reported in IDR							
Corp. Income Tax	2,506,635	2,475,923	(30,712)	2,271,625	2,472,763	201,138	8.13%
Total in Rupiah	2,506,635	2,475,923	(30,712)	2,271,625	2,472,763	201,138	8.13%
IDR Equivalent	15,554,956	12,017,428	(3,537,528)	15,962,307	16,188,019	225,712	1.39%

Exchange rate: Rp 13,392 (rate used in LKPP in 2015)

General causes of post-reconciliation differences shown in Table above:

CORPORATE INCOME TAX

No	Explanation	Number of Companies	Thousand USD	Million IDR
a b	Until the specified deadline, the reporting entities do not provide confirmation or explanation of the difference The Company has not yet input other legal products (STP, SKPKB, SKPKBT, Income Taxand/orIncome TaxArt. 29)	12	1,835	199,748 1,390
	JUMLAH		1,835	201,138

Based on the information from the Directorate General of Tax, the amount of Income Tax Article 25/29 revenues for the 123 companies included in the reconciliation is Rp16.5 trillion. The amount is gross revenues received through the deposit of State Receipt Module (MPN). Mineral and coal companies that have submitted reports is amounting to 85 companies. Out of the 85 reporting companies, only

75 companies that submit the authorization sheet for the opening of tax data and information, while 10 companies do not submit the authorization sheet. The total amount of Income Tax Article 25/29 from 75 companies after the reconciliation process amounting to Rp16.18 trillion or 98.07% of total income tax Article 25/29 from 123 mineral and coal companies.



Reconciliation between Mineral and Coal Companies and DG Budget

Reconciliation between Mining Companies and DG Budget in 2015

in Million Rupiah and Thousand USD

	Pro	e-Reconciliati	on	Pos				
State Revenues	Mining Company	DG Budget	Initial Difference	Mining Company	DG Budget	Unreconciled Difference	%	
	(1)	(2)	(3)=(2)-(1)	(4)	(5)	(6)=(5)-(4)	(7)=(6):(5)	
1. Reported in USE)							
Dividen	-	-	-	-	-	-	0%	
Total in USD	-	-	-	-	-	-	0%	
2. Reported in Rupiah								
Dividend	506,044	610,638	104,594	610,638	610,638	-	0%	
Total in IDR	506,044	610,638	104,594	610,638	610,638	-	0%	

Reconciliation between PT Bukit Asam (Persero), Tbk. and PT Kereta Api Indonesia (Persero)

Reconciliation between PT Bukit Asam and PT Kereta Api Indonesia in 2015

in Million Rupiah and Thousand USD

	Pre	Pre-Reconciliation			Post-Reconciliation			
State Revenues	PT Bukit Asam	PT KAI	Initial Difference	PT Bukit Asam	PT KAI	Unreconciled Difference	%	
	(1)	(2)	(3)=(2)-(1)	(4)	(5)	(6)=(5)-(4)	(7)=(6):(5)	
1. Reported in USD								
Transportation Fee	73,002	72,368	(634)	72,368	72,368	-	0%	
Jumlah USD	73,002	72,368	(634)	72,368	72,368	-	0%	
2. Reported in IDR								
Transportation Fee	1,709,842	1,709,842	-	1,709,842	1,709,842	-	0%	
Total in IDR	1,709,842	1,709,842	-	1,709,842	1,709,842	-	0%	
Ekuivalen Rupiah	2,687,484	2,678,994	(8,491)	2,678,994	2,678,994	-	0%	

Exchange rate: Rp 13,392 (rate used in LKPP 2015)





Component of Non-Reconciliated State Revenue and Information

The component of non-reconciliated state revenue according to TOR and Scoping study of the EITI Report 2015:

Oil and gas sector

- -Deduction Factor reported by the Directorate General of Budget:
 - · Land and Building Tax (PBB) of oil and gas
 - · Value Added Tax (PPN) of oil and gas
 - Local Tax and Retribution (PDRD)

- Signature Bonus and Firm Commitment for the signing of new contracts reported by DG Oil and Gas
- CSR reported by KKKS
- Transportation fees paid by KKKS to Pertamina

Non-reconciliated Information of Oil and Gas Sector in 2015

		Total			
Unreconciled Information	Rupiah (in million)	USD (in thousand)	Equivalent Rupiah (in million)	% against Oil and Gas Revenue	
Deductible Factor:					
- Oil and gas Land and Building Tax	25,087,739		25,087,739	15.51%	
- Oil and gas VAT	8,064,839		8,064,839	4.99%	
- Local Tax and Retribution (PDRD)	52,078		52,078	0.03%	
Total Deductible Factor	33,204,656		33,204,656	20.53%	
Other Unreconciled Information					
- Signature Bonus – new contract		9,000	120,528	0.07%	
- Firm Commitment		-	-	0.00%	
- CSR:					
1. Community Relation		4,208	56,358	0.03%	
2. Community Empowerment		238	3,194	0.00%	
3. Community Services		6,380	85,442	0.05%	
4. Infrastructure		4,586	61,414	0.04%	
5. Environmental Management		1,335	17,878	0.01%	
Total CSR		16,748	224,286	0.14%	
Total Other Unreconciled Information		25,748	344,814	0.21%	
Oil and gas revenue (LKPP 2015)			161,759,679	100.00%	

Exchange rate: Rp 13,392 (rate used in LKPP 2015)

Mineral and coal sector

- · Land and Building Tax reported by companies
- · Local Tax and Retributionreported by companies
- Direct payment to Local Government reported by companies
- CSR reported by companies
- The provision of infrastructure reported by companies
- · The utilization of Forest Area reported by companies
- · DMO of Coalreported by companies

The results of the Socialization and Completion Confirmation of Data Meeting dated October 18, 2017 recommends that other Payments to SOEs be included in the EITI Indonesia 2015 reporting form and only one side of the company is reported. Based on the recommendations contained in the Scoping Study of Indonesia EITI Report 2015, information on the Reclamation Guarantee and Post-Mining Funds shall be included in the Indonesia EITI Report 2015 and reported onlyfrom one side of the company.

Non-reconciliated State Revenue in the Mining Sector

		Total		% of Total State	Volume
State Revenues	Rupiah (in million)	USD (in thousand)	Equivalent Rupiah	Revenue from mineral and coal sector*	(in million Ton)
Land and Tax Building	576,706	2,077	604,521	0.97%	
Local Tax and Retribution	405,899	38,921	927,127	1.48%	
Direct Payment to Local Government	436,934	1,810	461,170	0.74%	
Infrastructure Provision	-	-	-	-	
Operating in Forest Areas	745,240	918	757,538	1.21%	
CSR:					
1. Community Relation	120,863	33,044	563,384	0.90%	
2. Community Development	51,549	28,313	430,710	0.69%	
3. Community Services	145,784	27,534	514,524	0.82%	
4. Infrastructure	177,974	15,414	384,403	0.62%	
5. Environmental Management	12,548	304	16,614	0.03%	
Total CSR	508,718	104,609	1,909,635	3.06%	
Other Payments to SOE	-	186	2,495	0.00%	
Reclamation Warranty Funds	389,432	61,584	1,214,165	1.94%	
Post-Mining Funds	49,837	12,710	220,049	0.35%	
Coal's DMO					34,954
Total	3,112,766	222,815	6,096,701		34,954

^(*) The total state revenues from mineral and coal sector in 2015 are amounting to Rp 62,48 triliun

^(**) Exchange rate: Rp 13.392 (kurs LKPP tahun 2015)





Infrastructure Provision and Barter Arrangement

In the oil and gas sector as well as in the mineral and coal sector, in general, there is no requirement for the provision of infrastructure by the government with respect to cooperation contracts or mining licenses. However, based on the production sharing system in the oil and gas sector, all assets purchased and imported by KKKS in Indonesia used in operational activities are belong to the state, including the infrastructure used in the operational process.

In general, Indonesian extractive sector does not recognize barter arrangement concept.

Corporate and Social Responsibility (CSR)

The presence of a company should also benefit local communities. With that in mind, the government has issued several regulations to ensure the performance of corporate responsibilities. Companies demonstrate their commitment to community and the environment through community empowerment programs.

In reporting CSR programs, this report refers to program classification in the 2012 Accountability Report of Government Agency Performance from the Ministry of EMR:

- Community Relations religious, social, cultural, sports activities
- Community Service disaster relief and donation/ charity/philanthropy
- 3. Community Empowerment health, education, economy, and agriculture
- 4. Infrastructure Development places of worship, public facilities, health facilities, and so forth
- 5. Environmental management

Total payments made by extractive companies included in the coverage of this report in 2015 amounted to Rp508.72 million and US\$121.36 thousand.

ASR, Reclamation Guarantee and Post-Mining Fund

Based on the recommendations contained in the Scoping Study of the Indonesia EITI Report 2015, information on the Reclamation Guarantee and Post-Mining Fund shall be included in the EITI Report 2015 and included in the EITI Indonesia 2015 reporting form. The Reclamation Guarantee and Post-Mining Fund reported on side of the company only.

In the oil and gas sector, the total Abandonment and Site Restoration (ASR) funds that have been deposited in 2015 amounts to US\$22,669 thousand.

Total reclamation guarantee and post-mining fund payments by mineral and coal companies included in the coverage of this report in 2015 is amounting to Rp389,432 million and US\$61,584 thousand for reclamation guarantee and amounting to Rp49,837 million and US\$12,710 thousand for post-mining fund.

Transportation

PT Pertamina (Persero) received transportation fees (toll fee) from KKKS, PT Perusahaan Gas Negara (Persero) / PGN and other companies for the transmission of oil and gas through pipe network owned by PT Pertamina (Persero). In 2015, the total toll fee obtained is US\$111,755 thousand, of which the amount does not reach 1% of the total state revenue from oil and gas sector, so that no reconciliation is required.

In the mineral and coal sector, based on data collected, the cost of coal transportation that PT Bukit Asam (Persero) Tbk paid to PT Kereta Api Indonesia (Persero) in total was over 1% of the total state revenues in the mining sector. As this constituted significant revenues, this report reconciled the amount. The total amount paid by PT Bukit Asam (Persero) Tbk to PT Kereta Api Indonesia (Persero) in 2015 is amounting to Rp1.70 trillion and US\$72.37 million.

$State-Owned\ Enterprise\ (SOE)\ in\ the\ Extractive\ Industry$

There are 4 extractive SOEs in Indonesia, namely PT Pertamina (Persero), PT Aneka Tambang (Persero) Tbk., PT Bukit Asam (Persero) Tbk. and PT Timah (Persero) Tbk

PT Pertamina (Persero) is the only SOE in the oil and gas sector and is the second largest lifting of oil and $\frac{1}{2}$

gas contributor in the country (see figure Oil and Gas Companies Contributing the Largest Liftings in 2015).

In addition to PT Pertamina (Persero), there is a subsidiary of PGN engaged in oil and gas sector, namely PT Saka Energi Indonesia, which its parent company (PGN) is engaged in different industries, these are transportation and trading of natural gas.

Direct Payment to the Local Government

Direct payments from companies to local governments are based on local regulations (Perda) and based on commitments between companies and local governments.

In the oil and gas sector, the PDRD is paid by the central government to the local government based on the concept of assume and discharge or paid by the oil and gas companies, but can be calculated as the cost recovery component and then will be a deduction factor of oil and gas natural resources (SDA) PNBP, whereas for the mineral and coal company, PDRD is paid directly by the company.

In the mineral and coal sector companies, direct payments to local governments based on formal agreements paid by the company during 2015 amounting to Rp436,934 million and US \$ 1,810 thousand. A list of companies making direct payments to the local governments can be seen in EITI Reconciliation Report 2015

Entities within Scope of Reconciliations

This report identified extractive companies based on the share of contribution of each company to total state revenues from extractive industry.





In the oil and gas sector, the coverage rate of the reporting companies is 100%, whereby all KKKS operators and KKKS partners who have entered the exploitation and producing stage are the reporting companies. In accordance with the Scoping Study of EITI Indonesia Report 2015 the number of oil and gas companies reporting in 2015 is 167 companies from 61 oil and gas working areas, consisting of 69 KKKS Operator and 98 KKKS Partners.

In the mineral and coal sector, in accordance with the Scoping Study of EITI Indonesia Report 2015, mineral and coal companies participating in the Indonesia EITI Report 2015 are contributing to the PHT, royalties and land rentsmore than 14 billion rupiah. Using this limit of materiality, the total amount of EITI reporting companies in 2015 is 123 companies consisting of 35 coal companies with PKP2B contracts, 7 mineral companies with KK contracts and 81 mineral and coal companies under IUP contracts. These reporting companies contributed 93.61% of the total mining non-tax revenue, comprising royalty revenue amounts to 56.47%, PHT revenue amounts to 40.33% and land rent revenue amounts to 3.2%

Government entitites covered in the reconciliation report are DG Tax, DG Budget, DG Oil and Gas, DG Minerals and Coal and SKK Migas. State revenues component presented unilaterally (not included in the reconciliation process) are from DG Fiscal Balance, Riau Provincial Government, East Kalimantan Provincial Government and East Java Provincial Government.

Non-Complying Companies

In the oil and gas sector, out of 167 oil and gas companies expected to report, there are 14 companies do not report consisting of 5 KKKS operators and 9 KKKS partners. Of the 5 KKKS operators, 2 KKKS of which have been declared bankrupt by the court. Based on reports from SKK Migas and DG Budget, the total Government Lifting and Over / (Under) Lifting of Oil and Gas from non-reporting companies is 0.63% of total Government Lifting and Over / (Under) Lifting of Oil and Gas in 2015.

List of Oil and Gas Companies that Do Not Report

(in thousand USD)

					SKK Migas		
Name		Working Area	Government Lifting of Oil	Government Lifting of Gas	Over/(Under) Lifting of Oil	Over/ (Under) Lifting of Gas	Total
KKKS O _I	perator						
1	PT SUMATERA PERSADA ENERGI	WEST KAMPAR	569	-	-	-	569
2	PT EMP TONGA	TONGA FIELD	-	-	128	-	128
3	PETROSELAT, LTD.	SELAT PANJANG	589	-	-	-	589
4	EMP MALACCA STRAIT S.A.	MALACCA STRAIT	11,031	4,029	5,537	672	21,270
5	EMP (BENTU) LTD.	BENTU SEGAT	-	32,218	-	(1,225)	30,993
	TOTAL		12,189	36,248	5,665	(553)	53,549
	TOTAL OIL AND GAS I	PNBP	5,527,753	3,196,090	(47,904)	(168,720)	8,507,219
	PERCENTAGE		0,22%	1,13%	-11,83%	0,33%	0,63%

In the mineral and coal sector, out of 123 companies that are expected to report, there are 38 companies do not report. Hence, no information on how much royalty, PHT, land rent and Income Tax Article 25/29 (Corporate Income

Tax) paid to the State Treasury can be obtained. Of the 38 companies, 5 companies are no longer producing and 3 companies are in unknown locations.





List of Mineral and Coal Companies that do not Report

(in million Rupiah)

					(in million Rupiah)		
No.	Company Name	Contract	Mining Area	Reason for not reporting	DG Mineral & Coal Report (Royalty,PHT, Land Rent)		
1	Baturona Adimulya	PKP2B	South Sumatera	Exceed the deadline	67,024		
2	Kalimantan Energi Lestari	PKP2B	South Kalimantan	Exceed the deadline	171,878		
3	PD Baramarta	PKP2B	South Kalimantan	Exceed the deadline	211,497		
4	Aman Toebillah Putra	IUP	South Sumatera	Exceed the deadline	16,108		
5	Artha Pratama Jaya	IUP	East Kalimantan	Exceed the deadline	16,002		
6	Astri Mining Resources	IUP	South Kalimantan	Exceed the deadline	70,457		
7	Bara Alam Utama	IUP	South Sumatera	Exceed the deadline	64,164		
8	Bara Anugerah Sejahtera	IUP	South Sumatera	Exceed the deadline	16,411		
9	Bara Kumala Sakti	IUP	East Kalimantan	Exceed the deadline	67,323		
10	Baramega Citra Mulia Persada	IUP	South Kalimantan	Exceed the deadline	15,505		
11	Berau Usaha Mandiri	IUP	East Kalimantan	Exceed the deadline	15,866		
12	Cahaya Energi Mandiri	IUP	East Kalimantan	Exceed the deadline	20,345		
13	Fazar Utama	IUP	East Kalimantan	Exceed the deadline	19,593		
14	Firman Ketaun	IUP	East Kalimantan	Exceed the deadline	39,108		
15	Gane Permai Sentosa	IUP	North Maluku	Exceed the deadline	38,121		
16	Indoasia Cemerlang	IUP	South Kalimantan	Exceed the deadline	47,293		
17	Kaltim Jaya Bara	IUP	East Kalimantan	Exceed the deadline	64,419		
18	Kayan Putra Utama Coal	IUP	East Kalimantan	Exceed the deadline	290,561		
19	Khotai Makmur Insan Abadi	IUP	East Kalimantan	Exceed the deadline	36,016		
20	Kusuma Raya Utama	IUP	Bengkulu	Exceed the deadline	30,789		
21	Lamindo Inter Multikon	IUP	North Kalimantan	Exceed the deadline	15,765		
22	Lembu Swana Perkasa	IUP	East Kalimantan	Exceed the deadline	19,223		
23	Multi Sarana Avindo	IUP	East Kalimantan	Exceed the deadline	153,967		
24	Pipit Mutiara Jaya	IUP	North Kalimantan	Exceed the deadline	94,581		
25	Prolindo Cipta Nusantara	IUP	South Kalimantan	Exceed the deadline	42,141		
26	Semesta Centramas	IUP	South Kalimantan	Exceed the deadline	26,442		
27	Usaha Baratama Jesindo	IUP	South Kalimantan	Exceed the deadline	20,036		
28	Welarco Subur Jaya	IUP	East Kalimantan	Exceed the deadline	31,521		
29	Tinindo Inter Nusa	IUP	Bangka Belitung	Exceed the deadline	31,915		
30	Venus Inti Perkasa	IUP	Bangka Belitung	Exceed the deadline	20,503		
31	Anugerah Tujuh Sejati	IUP	South Kalimantan	No longer producing	19,854		
32	Beringin Jaya Abadi	IUP	East Kalimantan	No longer producing	32,687		
33	Rinjani Kartanegara	IUP	East Kalimantan	No longer producing	46,803		
34	Rekasindo Guriang Tandang	IUP	Bengkulu	No longer producing	15,865		
35	Anugerah Borneo Community	IUP	South Kalimantan	No longer producing	17,941		
36	Andhika Raya Semesta	IUP	-	Unknown location	32,939		
37	Central Mining Resources	IUP	East Kalimantan	Unknown location	75,417		
38	Putra Parahyangan Mandiri	IUP	South Kalimantan	Unknown location	86,663		
	Total PNBPfrom companies that ex	xceed the dea	dline (30 companies)		1,774.574		
	Total PNBP from companies that r companies)	o longer pro	ducing and unknown loc	ation companies (8	328,169		
	Total PNBP from 123 companies after reconciliation						
	Percentage of PNBP from compar	ies that exce	ed the deadline		6.33%		
	Percentage of PNBP fromcompan	ies that no lo	nger producing and unk	nown location companies	1.17%		

Based on the decision of the Implementation Team Meeting dated November 23, 2017, 38 non-reporting companies, including 5 non-producing companies and 3 unknown location companies are excluded from the scope of the reconciled company.

Using PNBP data obtained from DG Mineral and Coal, the amount of non-tax revenues of 30 companies that do not report amounted to Rp1,774,574 million or 6.33% of the total reconciliated non-tax revenues. While the amount of PNBP from 8 companies that do not produce and locations are not known is amounting to Rp328,169 million or 1.17% of the total amount of reconciliated PNBP.


Revenue Sharing Fund (DBH)


The calculation of the allocation of DBH SDA follows the scheme set forth in the Government Regulation 55/2005. DBH SDA is calculated from PNBP SDA received by the central government and reported in the LKPP, then divided into local governments with a certain percentage rate based on the producing region to fund the needs of the region in the context of decentralization implementation.

Throughout 2015, the realization of the allocation of DBH SDA Oil and Gas and General Mining from the Central Government to Local Government amounted to Rp40.1 trillion.









EITI INDONESIA REPORT EXECUTIVE SUMMARY

Secretariat EITI Indonesia

Kementerian Koordinator Bidang Perekonomian, lt 4 Jl. Medan Merdeka Barat No.7, Jakarta 10110 - Indonesia

Telp: +62 21 3483 2642 Fax: +62 21 3483 2658

email: sekretariat@eiti.ekon.go.id

